AGENDA EAST-WEST GATEWAY COUNCIL OF GOVERNMENTS EXECUTIVE ADVISORY COMMITTEE TUESDAY, JANUARY 19, 2021 – 2:00 P.M.

DUE TO THE OUTBREAK OF COVID-19, THE COUNCIL'S OFFICES ARE CURRENTLY CLOSED TO THE PUBLIC AND WILL BE UNTIL FURTHER NOTICE

Public attendance will only be permitted through virtual presence at:

Computer: https://global.gotomeeting.com/join/794079901

Meeting ID: 794-079-901

Phone: <u>1-872-240-3212</u> Access Code: 794-079-901

1. CALL TO ORDER

2. APPROVAL OF MINUTES OF OCTOBER 20, 2020

3. DISCUSSION ITEMS

- A. STL 2030 Jobs Plan: Driving a Decade of Inclusive Growth - Jason Hall
- B. MetroLink System-Wide Security Assessment Update - Jim Wild
- C. Summary of Transportation Alternatives Program Project Applications - Anna Musial
- D. 2021 Federal Certification Review - Brad McMahon, FHWA and Eva Steinman, FTA
- E. Title VI Program Update - Leah Watkins

4. ACTION ITEMS

- A. Modification to the FY 2021-2024 Transportation Improvement Program, Connected2045, and the Related Air Quality Conformity Determination Section 5310 Program - Rachael Pawlak
- B. Modifications to the FY 2021-2024 Transportation Improvement Program (TIP), *Connected2045*, and the Related Air Quality Conformity Determination Requested by Missouri and Illinois Sponsors - Jason Lange
- C. Mid-year Air Quality Conformity Determination and Documentation for the FY 2021-2024 Transportation Improvement Program and related amendments to the Metropolitan Transportation Plan, Connected2045, and amendments to the FY 2021-2024 Transportation Improvement Program - Jason Lange
- D. Regional Security Expenditures - Gregg Favre

5. OTHER BUSINESS

6. ADJOURNMENT

MINUTES

EAST-WEST GATEWAY COUNCIL OF GOVERNMENTS EXECUTIVE ADVISORY COMMITTEE OCTOBER 20, 2020

Members Present (via Webinar)

John Greifzu, St. Charles County, Chair Tom Caldwell, IDOT David Courtway, Jefferson County, MO Norm Etling, St. Clair County, IL Tom Evers, MoDOT Maurice Falls, St. Louis City, MO Paul Hampel, St. Louis County, MO Michael Hurlbert, St. Charles County, MO Kevin Jemison, IDOT Pat Kelly, St. Louis County Municipal League Edie Koch, Monroe County, IL Stephanie Leon-Streeter, St. Louis County, MO Jessica Mefford Miller, Metro St. Louis Judy Nelson, SWICOM Scott Ogilvie, City of St. Louis, MO Adam Walden, Madison County, IL

EWGCOG Staff:

Jim Wild, Staci Alvarez, Jerry Blair, Joyce Collins-Catling, Larry Grither, Jason Lange, Carol Lawrence, Mary Grace Lewandowski, Marcie Meystrik, Luke Miller, Anna Musial, Rachael Pawlak, Sonya Pointer, Amir Poorfakhrael, Mary Rocchio, Roz Rodgers, Josh Schwenk, Himmer Soberanis, Jennifer Vuitel

CALL TO ORDER

The Executive Advisory Committee was called to order by John Greifzu, Chair.

APPROVAL OF MINUTES OF SEPTEMBER 22, 2020 MEETING

Motion was made by Mr. Etling seconded by Mr. Hurlbert, to approve the minutes of the September 22, 2020 meeting. Motion carried, all voting aye.

DISCUSSION ITEMS

Proposed amendments to FY 2021-2024 Transportation Improvement Program and Midyear Air Quality Conformity Determination and Documentation

Jason Lange, EWGCOG, provided the committee with a brief overview of the proposed amendments, project lists, and next steps for the FY 2021-2024 Transportation Improvement Program and mid-year Air Quality Conformity Determination and Documentation. He noted that public comment period of the pending amendments would be held from Dec. 20, 2020 through January 19, 2021 and brought back for approval at the January meetings.

ACTION ITEMS

St. Louis Regional Freightway Freight Development Project List

Jim Wild, EWGCOG, gave a brief background before Mary Lamie, Regional Freightway, presented the committee with the Freightway priority project list. Ms. Lamie presented the committee with the project list highlighting the mission, goal, priority program criteria, suggestions/recommendations for areas of future expansions, letters of support, media mentions/commendations/press releases, additions to the list, new projects, marketing awareness, publications, website updates, and future steps.

Motion approving the recommendation was made by Mr. Etling, seconded by Mr. Falls. Motion carried, all voting aye.

2020 Regional Performance Targets – Non-Single Occupancy Vehicle Travel, Annual Hours of peak Hour Excessive Delay and, On-Road Mobile Source Emissions

Sonya Pointer, EWGCOG, provided the committee with the presentation detailing the 2020 Regional Performance targets required by the FAST Act. EWGCOG is required to establish performance targets and measures to achieve desired outcomes across the transportation system. She mentioned this process is an ongoing process of establishing measures and track progress towards meeting those targets for safety, bridge and pavement condition, air quality, freight movement, system reliability, and transit assets. She mentioned that target setting is conducted collectively between staff, IDOT, and MoDOT and will revisit in 2022. Staff is recommending approval of the 2020 Regional Performance Targets as presented.

Motion approving the recommendation was made by Mr. Etling, seconded by Ms. Nelson. Motion carried, all voting aye.

Modification to the FY 2021-2024 Transportation Improvement Program (TIP), Connected 2045, and the Related Air Quality Conformity Determination – Requested by Illinois and Missouri sponsors

Josh Schwenk, EWGCOG, summarized the request from the Illinois Department of Transportation (IDOT) and the Missouri Department of Transportation (MoDOT) to amend the FY 2021-2024 TIP, *Connected2045*, and related Air Quality Conformity adding five new projects and modifying one existing project.

The projects are summarized as follows:

TIP#	Sponsor	Action	Description
7144A-21	IDOT	Add	Multi-County; On-Call Smart Work Zone ITS –Various Routes in District 8; ITS improvements
7144B-21	IDOT	Add	Madison; US 67/IL 111/IL 143 – Lars Hoffman Crossing To IL 140/IL 143; Traffic signal modification
7143A-21	IDOT	Add	Madison; US 67/IL 111 – Winter Lane to Southmoor Road in Godfrey; ADA improvements
6807Y-21	MoDOT	Add	Multi-County; MO 370 – I-270 to east of Elm Point Road; Pavement resurfacing

6992R-21	MoDOT	Add	Franklin; Various Routes in Franklin County – Various Routes; Pavement preservation
7100C-20	IDOT	Modify	St. Clair; IL 159 – 0.1 miles and north of Fountains Parkway to Rosewood Village Drive; Crack & joint sealing

Motion approving the recommendations was made by Mr. Etling seconded by Ms. Koch. Motion carried, all voting aye.

Approval to Replace Copiers

Staci Alvarez, EWGCOG, provided the committee the request to replace current copier leases. She noted that EWGCOG currently leases three copiers from Canon Solutions America, Inc. (two high-volume copiers used for the agency's copy center and one low-volume machine used for general agency use). She explained that the current 60-month lease expires at the end of November 2020 and after receiving four quote responses from vendors to replace the copiers, staff is recommending Canon Solutions America, Inc. to replace the two high-volume copiers and to purchase the low-volume copier due to specifications and cost. Staff recommends EWG enter into a 60-month lease with Canon Solutions America, Inc. for the two high volume copiers and a monthly maintenance agreement for the low-volume copier.

Motion approving the recommendations was made by Mr. Falls seconded by Ms. Nelson. Motion carried, all voting aye.

Calendar Year 2021 East-West Gateway Budget

Jim Wild, EWGCOG, provided the committee with the calendar year 2021 EWG budget to be presented for final approval at the upcoming November 19th Annual Meeting. Mr. Wild gave an overview of budget details pointing out line items, staff and operating costs, work activity, assessing fees, per capita contributions, salaries & benefits, insurance details, federal & state grant funds, and agency fiscal impacts. Mr. Wild also presented the committee with the updated Personnel Plan (reviewed every two years) highlighting recommendations and changes. Staff recommends approval of the proposed CY 2021 budget to be adopted at the EWGCOG Annual Meeting on November 19, 2020 and to adopt the updated personnel Plan.

Motion approving the recommendations was made by Mr. Etling seconded by Mr. Jemison. Motion carried, all voting aye.

OTHER BUSINESS

Jim Wild reminded the committee of the upcoming virtual Annual Meeting and OLGA Ceremony scheduled for Wednesday, November 19, 2020, pointing out that three concurrent educational sessions will begin one hour following the conclusion of the Annual Meeting. He noted that the entire webinar will be recorded and made available on the EWGCOG website at a later date.

ADJOURNMENT

Motion to adjourn the meeting was made by Mr. Hurlbert seconded by Mr. Falls. Motion carried, all voting aye.

Respectfully submitted,

James M. Wild

Secretary, Board of Directors

Dam. Wild



Creating Solutions Across Jurisdictional Boundaries

Chair

Steve Ehlmann County Executive St. Charles County

Vice Chair

Memo to:

From:

Subject:

Date:

Kurt Prenzler Chairman Madison County Board

2nd Vice Chair

Lyda Krewson Mayor, City of St. Louis

Executive Committee

Tim Brinker Presiding Commissioner Franklin County

Vicki Koerber County Board Chairman Monroe County

Dennis Gannon County Executive, Jefferson County Mark A. Kern

Chairman, St. Clair County Board Dr. Sam Page

County Executive, St. Louis County

Members

Honorable Rita Heard Days Councilwoman, 1st Council District St. Louis County

Robert Eastern III Mayor, City of East St. Louis

Mark Kupsky President, Southwestern Illinois Council of Mayors

Cheryl Maguire Vice President, Southwestern Illinois Council of Mayors

Robert Marquart

Alderman, City of Union Franklin County Roy Mosley

St. Clair County Lewis Reed

President, Board of Aldermen City of St. Louis

Herbert Simmons President, Southwestern Illinois

Metropolitan & Regional Planning Commission

Municipal League of Metro St. Louis Donald R. Summers, Jr.

St. Louis County Michael Walters Madison County

> John White St. Charles County

Ruth Springer

Regional Citizens

Barbara Geisman C. William Grogan John A. Laker Ron Williams

Non-voting Members

Holly Bieneman Illinois Department of Transportation

Vaca

Illinois Department of Commerce and Economic Opportunity Patrick McKenna

Missouri Department of Transportation
Taulby Roach

Bi-State Development

Aaron Willard Missouri Office of Administration

Executive Director

James M. Wild

Attached is the Project Notification list for October 10, 2020 – January 8, 2021. The compiled list contains information about funding requests, grant applications and announcements/public notices. It is compiled from the weekly statewide project table sent out by the Missouri Federal Assistance Clearinghouse, Missouri Office of Administration, for comments. If you have any questions regarding this attachment, please contact Carol Lawrence in the Community Planning department.

Board of Directors

Project Notifications

January 11, 2021

Staff

Gateway Tower One Memorial Drive, Suite 1600 St. Louis, MO 63102-2451

314-421-4220 618-274-2750 Fax 314-231-6120

webmaster@ewgateway.org www.ewgateway.org

Project Reviews for East-West Gateway Council of Governments October 10, 2020 – January 8, 2021

			EEDED		FUNDING:	
HIDIODICTION	A DDI TO A NEE	DDO IECT DESCRIPTION	FEDERAL	FEDERAL	STATE,	TOTAL
JURISDICTION	APPLICANT	PROJECT DESCRIPTION	AGENCY	GRANT/LOAN	LOCAL/OTHER	TOTAL
St. Louis City	BioSTL	11.023 – Science, Technology,	DOC	\$300,000	Applicant:	\$614,380
		Engineering, and Mathematics			\$209,380	
	#2104014	(STEM) Talent Challenge Program				
					Other:	
		Agtech Skilled Talent Training:			\$105,000	
		Supporting the Growth of St. Louis'				
		Agtech Innovation Sector by Building				
		New Talent Training at the				
		Intersection of Bioscience, Coding,				
		and Cybersecurity Technologies				
St. Louis City	Regional	11.307 – Economic Adjustment	DOC	\$3,626,361	Other:	\$3,876,361
St. Louis County	Convention and	Assistance			\$250,000	
	Visitors					
	Commission	A Project to Assist A Region in its				
		Recovery from the Devastation				
	#2105010	Caused by Coronavirus by Stabilizing				
		One of the Most Distressed and				
		Important Industries, Tourism and				
		Conventions				
St. Louis City	St. Louis	11.307 – Economic Adjustment	DOC	\$474,020	Applicant:	\$613,736
	Development	Assistance			\$60,000	
	Corporation					
		TechSTL Consortium/ Creating A			Other:	
	#2106003	Prosperous Region Through			\$79,716	
		Innovation @ Entrepreneurship				
St. Louis City	Technology	11.307 – Economic Adjustment	DOC	\$450,000	Applicant:	\$580,800
	Entrepreneur	Assistance			\$67,800	
	Center, Inc.					
		Building Engineering-Focused			Other:	
	#2106009	Innovation and Entrepreneurship			\$63,000	
		Capacity in Missouri				

St. Louis City	Harris-Stowe State University	11.307 – Economic Adjustment Assistance	DOC	\$739,255	Applicant: \$160,885	\$1,034,140
	#2106013	Economic and Health Resiliency Through Community-Health Entrepreneurship Leveraging St. Louis' Historically Black College and University			Other: \$134,000	



Creating Solutions Across Jurisdictional Boundaries

Steve Ehlmann County Executive

St. Charles County Memo to: Board of Directors

Vice Chair

Chair

Kurt Prenzler Chairman

Madison County Board From: Staff

2nd Vice Chair

Lyda Krewson
Mayor, City of St. Louis

MetroLink System-Wide Security Assessment Update

Executive Committee

Tim Brinker Presiding Commissioner Franklin County

Tim Brinker Date: January 13, 2021

Vicki Koerber County Board Chairman

Monroe County

Dennis Gannon
unty Executive, Jefferson County

County Executive, Jefferson County

Mark A. Kern
Chairman, St. Clair County Board

Dr. Sam Page
County Executive, St. Louis County

Members

Honorable Rita Heard Days Councilwoman, 1st Council District St. Louis County Robert Eastern III Mayor, City of East St. Louis

Mark Kupsky
President, Southwestern Illinois
Council of Mayors
Cheryl Maguire
Vice President, Southwestern Illinois
Council of Mayors
Robert Marquart
Alderman, City of Union
Franklin County

Roy Mosley
St. Clair County
Lewis Reed
President, Board of Aldermen
City of St. Louis
Herbert Simmons
President, Southwestern Illinois
Metropolitan & Regional
Planning Commission
Ruth Springer
Municipal League of Metro St. Louis
Donald R. Summers, Jr.
St. Louis County
Michael Walters
Madison County

Regional Citizens Barbara Geisman C. William Grogan John A. Laker Ron Williams

John White St. Charles County

Non-voting Members
Holly Bieneman
Illinois Department of Transportation
Vacant
Illinois Department of Commerce
and Economic Opportunity
Patrick McKenna
Missouri Department of Transportation
Taulby Roach
Bi-State Development
Aaron Willard

Missouri Office of Administration

Executive Director

James M. Wild

The December issue of the Metro Security Scorecard is attached. Since September 2019, staff and WSP have presented the Scorecard updates to you each quarter. Metro has made significant progress in implementing the recommendations from the MetroLink Security Assessment, and they are to be commended for doing so. As would be expected, progress has slowed due to the longer-term nature of the items that still need work. Rather than continuing to present the steady progress each quarter, we will be providing a memo highlighting each quarter's progress, with a full presentation from time to time.

Some highlights in each of the six areas are as follows:

Security Strategy –

In the area of Communication, progress in establishing clear protocols for radio communications and for improving media relations has moved ahead. This area is nearing full completion, with the few remaining items largely out of Metro's control.

Police and Security Staffing -

This is another area that is nearing full completion. The only areas that are not fully implemented under Police and Security Staffing have to do with training. With a brand new security program in place, it understandably takes time to develop appropriate training modules to fit all the new policies and procedures, and time to train all personnel. Many of the new training modules are already in place, and Metro is working hard to get those that remain up and running. They are also working to ensure all security personnel and police partners are up to date on what they need to know.

Procedures and Training -

Significant work has been done this quarter on updating Metro Security's Standard Operating Procedures (SOPs). With the wholesale changes that have been made over the last year and a half, many SOPs were found to be irrelevant, in need of updating, or absent. Metro staff have reduced the number of SOPs from 75 to 24. They are training

Gateway Tower One Memorial Drive, Suite 1600 St. Louis, MO 63102-2451

314-421-4220 618-274-2750 Fax 314-231-6120

webmaster@ewgateway.org www.ewgateway.org Board of Directors January 13, 2021 Page 2

security personnel as they complete them. As was covered previously, training in all areas is under rapid development and deployment and making steady progress.

Fare and Fare Enforcement –

Metro now has approved citation authority in all jurisdictions through which it operates, and can enforce fare evasion. Training on equitable fare enforcement and fare sweeps is underway.

CPTED

A draft security design criteria is under review. Once this is finalized, several outstanding items will be considered fully implemented. In addition, Metro is working to improve wayfinding signage around stops and has trained security personnel to better assist customers.

Technology -

Metro is collaborating with law enforcement partners on sharing real-time data from their CCTV feeds. Cameras are being updated as budgets allow. Progress on radio communication is taking place in the form of training and protocols.

The Metro Security Scorecard is a tool to measure the progress made in implementing the Metro Security Strategy. It isn't intended to reflect or measure crime statistics. However, the true measure of success or failure of the strategy is whether or not people feel and are safer on the Metro Transit system. That said, we are including the MetroLink Task Force Crime Statistics from January – November 2020 for your information. While the impacts the pandemic has had on transit ridership make it difficult to compare to previous years, the data does suggest that crime numbers on the system have improved.

METRO SECURITY SCORECARD

In February 2019, the MetroLink Security Assessment was completed. This project was led by East-West Gateway Council of Governments in close partnership with Metro Transit (a division of Bi-State Development) and Bi-State Development leadership and staff in response to a steady rise in crime and perception of crime on the MetroLink system. The final report yielded 99 recommendations spanning the six categories shown below.

A second phase of the project, The Metro Security Strategy, began in May 2019. Phase 2 outlines a program for implementing the non-infrastructure recommendations through the development of a comprehensive security strategy for the Metro Transit system. The project team has also been working closely with law enforcement partners from St. Louis County Police Department, St. Louis Metropolitan Police Department and the St. Clair County Sheriff's Department to determine security issues and to develop the resulting strategy.

This scorecard provides a mechanism to track Metro's progress toward implementing the comprehensive security strategy. Progress in each of the six categories is shown below. The pages that follow detail all 99 recommendations including information on progress, objective evidence used to measure progress, and the responsible entity or entities.



Present but Not Fully Realized Present and Fully Realized



	RECOMMENDATION	STATUS	OVERALL	OBJECTIVE EVIDENCE	RESPONSIBLE PARTY
ROLES &	Establish and communicate roles and responsibilities that support productive relationships among the entities responsible for system security.	•		LE Contracts Security Strategy	GM Metro/LE
RESPONSIBILITIES	Clarify legal authority and establish appropriate accountability, transparency, and oversight of security personnel (staff and contracted).	•		Contracts	Bi-State
	Establish accountability, requirements for transparency and oversight within law enforcement contracts.	0		Contracts	Metro/LE
	Develop a strategic plan outlining a security program and establishing a security risk assessment methodology.	•		Written Security Strategy LE Signoff on Security Strategy Job Description w/ Metrics Contracts w/ Metrics Linking three (3) programs under leadership, objectives and strategy Coordination meeting minutes/ strategy showing connected Data with support Security strategy &	Metro
STRATEGIC SECURITY PLAN	Define security and policing performance metrics and include as criteria in Metro job descriptions and security and policing contracts. Job December Coordinate accurate a security and policing contracts Linking Linkin	LE Signoff on Security Strategy	Metro/LE		
SECURITY PLAN	Define security and policing performance metrics and include as criteria in Metro job descriptions and security and policing contracts.	4		•	Metro/LE
ALL HAZARDS	Coordinate security strategy with safety and emergency management programs.				Metro
APPROACH	Facilitate ongoing connectivity across security, safety, and emergency management programs including strategic coordination, cross-program participation in hazard and risk activities, and data and information sharing.	•			Metro
	Define, collect and analyze crime and incident data at a minimum, with a future goal of adding other types of data, such as customer input, to support system security	•		Strategy showing connected Data with support	Metro/LE
SECURITY DATA	Establish and implement collaborative data ownership and sharing protocols.				Metro/LE
	Develop a centralized crime reporting database and define access.			Comprehensive data base	LE Task Force
	Use data for trending to inform system security and staff/LE deployment.	•		LE Contracts Security Strategy Contracts Written Security Strategy LE Signoff on Security Strategy Job Description w/ Metrics Contracts w/ Metrics Linking three (3) programs under leadership, objectives and strategy Coordination meeting minutes/ strategy showing connected Data with support Security strategy & demonstrated data sharing Comprehensive data base Database deployment model Defined dispatch center and radio for the LE/Sec Protocols aligned with LE Communication strategy agreed by all Emergency management program Collaborative conversation	Metro/LE
	Finalize the efforts for a shared radio channel for Public Safety Officers and police departments that meets the needs of the program.	•			LE/Metro
COMMUNICATION	Establish clear protocols for radio use, including immediately addressing issues arising from contracted security.	● ♠		Protocols aligned with LE	Metro
	Improve media relations and present a unified message to stakeholders regarding system security.	○ ♠		Communication strategy agreed by all	Metro/LE
EMERGENCY MANAGEMENT	Integrate an effective Emergency Management program with Security that includes response procedures, an Emergency Management Plan, training, drills, exercises, and coordination with local emergency response entities.	•		Emergency management program	Metro
POLITICS	De-politicize the conversation about Metro Security.	0		Collaborative conversation	Public Leadership
	OVERA	LL SCORE			

Not Evidenced Started In Process (Action Needed to Complete) Present but Not Fully Realized Present and Fully Realized



LE= Law Enforcement

	RECOMMENDATION	STATUS	OVERALL	OBJECTIVE EVIDENCE	RESPONSIBLE PARTY
	Ensure Public Safety Department leadership is aligned with refined security strategy.			Strategic plan	Metro
CURRENT METRO SECURITY STAFF	Ensure the Department Chief is focused on law enforcement partners relationships, understands transit security, and focuses on customer service.			Job description, positive relationships	Metro
	Evaluate members of the Public Safety Department, including leadership, for alignment with new direction and focus on securing the system over policing the system.	•		New job descriptions, interviews of alignments	Metro
	Mediate and negotiate contractual relationships with law enforcement partners, to ensure system coverage and strategic deployment.	•		Memorandum of Understanding (MOU), contracts	Metro/LE
- 1	Continue to publicly and privately renounce the pursuit of an in-house transit police force, or achieve appropriate legal authority for having one.			Rebranding Public Service Officer, job descriptions, security strategy, uniforms/equipment	Metro
METRO POLICING AND SECURITY	Immediately remove the privately-owned weapons of the Public Safety Officers and maintain an unarmed status.			Bi-State Compact	Metro
	Provide appropriate training for job responsibilities.	4		Strategic plan Job description, positive relationships New job descriptions, interviews of alignments Memorandum of Understanding (MOU), contracts Rebranding Public Service Officer, job descriptions, security strategy, uniforms/equipment Bi-State Compact Training curriculum for job duties Deployment strategy Visual inspection Deployment Strategy Effective contracted security contract No dogs Contracts Contracts Contracts Contracts Training program Contract management Oversight manager, contract requirements Contracted security oversight plan and audit plan Contract training Curriculum Collaborative work environment, ongoing meetings Meeting to air issues, NO press Security strategy	Metro
	Use industry practices to identify the appropriate staff per shift or assignment and determine staffing needs.			Deployment strategy	Metro
	Use high-visibility uniforms for Public Safety Officers as a cost-effective method of increasing the perception of security presence.			Visual inspection	Metro
STAFF PLANNING, BUDGETING & DEPLOYMENT	Base deployment strategies on security data and an understanding of the real and perceived security needs of the customers and coordinate with law enforcement and contracted security.			Deployment strategy, Security strategy	Metro/LE
	Allocate Public Service Officer staff to complement law enforcement, not compete with law enforcement.	•		Deployment Strategy	Metro
	Implement active and effective security staff and contracted security staff oversight.			Effective contracted security contract	Metro
	te or phase out Metro K-9 teams. No dogs	No dogs	Metro		
	Revise contracts with law enforcement partners that have clear oversight capabilities, performance requirements, deployment coordination, metrics, and data sharing that can be measured for success.	•		Contracts	Metro/LE
V ENFORCEMENT TASK FORCE	Emphasize community policing in the contracts.			Contracts	Metro/LE
	Define requirements of personnel, including command staff, to ensure effective coordination with partners and a focus on community policing.			Strategic plan Job description, positive relationships New job descriptions, interviews of alignments Memorandum of Understanding (MOU), contracts Rebranding Public Service Officer, job descriptions, security strategy, uniforms/equipment Bi-State Compact Training curriculum for job duties Deployment strategy Visual inspection Deployment Strategy Effective contracted security contract No dogs Contracts Contracts Contracts Training program Contract management Oversight manager, contract requirements Contracted security oversight plan and audit plan Contract training Curriculum Collaborative work environment, ongoing meetings Meeting to air issues, NO press	Metro/LE
	Train law enforcement in transit / rail operation and needs to allow better coordination.	•			Metro/LE
	Utilize contract requirements to challenge any law enforcement that is not aligned with Metro strategies.			Contract management	Metro
	Enhance use of contracted security with emphasis on customer service, active security presence and defined purpose to support security goals.		_	Oversight manager, contract requirements	Metro
Ensure Public Safety Department leadership is aligned Ensure the Department Chief is focused on law enforce understands transit security, and focuses on customer: Evaluate members of the Public Safety Department, inc new direction and focus on securing the system over p Mediate and negotiate contractual relationships with la Continue to publicly and privately renounce the pursuit force, or achieve appropriate legal authority for having of Immediately remove the privately-owned weapons of the Provide appropriate training for job responsibilities. Use industry practices to identify the appropriate staff p Use high-visibility uniforms for Public Safety Officers as Base deployment strategies on security data and an un needs of the customers and coordinate with law enforce Allocate Public Service Officer staff to complement law Implement active and effective security staff and contract Eliminate or phase out Metro K-9 teams. Revise contracts with law enforcement partners that ha requirements, deployment coordination, metrics, and di Emphasize community policing in the contracts. Define requirements of personnel, including command star Train law enforcement in transit / rail operation and nee Utilize contract requirements to challenge any law enfor Enhance use of contracted security with emphasis on of security presence and defined purpose to support secu- Increase internal contracted security supervision requirements in the public realm and deal with Establish roles and responsibilities, appropriate staffing Remove ALL conflict from the public realm and deal with Establish roles and responsibilities, appropriate staffing	Increase internal contracted security supervision requirements.	•			Metro
	Train contracted security for the active support role to complement other security activities.			Contract training Curriculum	Security Contractors
	Continue work to establish positive working relationships among Metro, its internal and contracted security, and the law enforcement partners. Emphasize being a good partner through efforts that respect and support policing and security efforts.				Metro/LE
RELATIONSHIPS	Remove ALL conflict from the public realm and deal with differences in closed meetings.			Meeting to air issues, NO press	Metro/LE
	Establish roles and responsibilities, appropriate staffing, and collaborative meetings in security plans that facilitate the formation of positive relationships around a common goal.	•		Security strategy	Metro







	RECOMMENDATION	STATUS	OVERALL	OBJECTIVE EVIDENCE	RESPONSIBLE PARTY
STANDARD	Revise and implement Standard Operating Procedures to carry out security operations correctly and consistently.	•		Standard Operating Procedures	Metro
OPERATING PROCEDURES	Ensure Standard Operating Procedures address security issues that may arise and cover both internal and external emergencies.	•		Comprehensive Standard Operating Procedures	Metro
(SOPS)	Train and enforce the Standard Operating Procedures.	4		Training plan, oversight plan	Metro
	Refresh MetroLink code of conduct that controls the safety, security, and quality of life of people utilizing the system.			Code of Conduct	Metro
PASSENGER CODE	Consistently post the updated code of conduct on system vehicles, trains, stops, platforms, and public buildings.			Visual inspection	Metro
OF CONDUCT	Back the code of conduct by a civil penalty or arrest and enforce by transit security, transit police, and/or specific security staff who know the code.			Bi-State Board adoption	Metro/LE/Jurisdictions
	Develop discrete transit-specific procedures and training for police to support community policing.	•		Procedures and training program	Metro
	Include a training program in the Security Plan that includes requirements for qualification, requalification, familiarization, and refresher training programs to ensure demonstrate an understanding and proficiency in the application of rules, procedures, and equipment.	•		Define and adopt training program	Metro
	Develop training that covers all aspects of Metro's security strategy and security awareness.		•	Training program	Metro
TRAINING	Establish security awareness training objectives for all transit employees that include behavioral awareness, surveillance, response procedures and self-protection.	△ ↑	1	Training program	Metro
	Develop training that covers different situations that may arise on systems such as mental illness and disorderly conduct, emphasizing de-escalation training.			Training program	Metro
	Provide specific training to contracted security staff and law enforcement partners that reflects the transit environment.			Training program	Metro
	OVERA	LL SCORE	<u></u> †		LE= Law Enforcement





Not Evidenced Started In Process (Action Needed to Complete) Present but Not Fully Realized Present and Fully Realized





FARE & FARE ENFORCEMENT

	RECOMMENDATION	STATUS	OVERALL	OBJECTIVE EVIDENCE	RESPONSIBLE PARTY
AUTHORIZATION	Establish clear legal authorization to create the foundation for fare enforcement that accounts for MetroLink's proof- of-payment fare collection environment and determine a consistent basis for prosecution (criminal or civil).	•	1	Approved citation in all jurisdictions	Metro
	Establish and enforce clear, consistent, and transparent policies to create the foundation for fare enforcement and support a safe and orderly environment.	•		Fare policy	Metro
POLICY	Design policies to affirm the legal requirement to pay a fare and to assure fare- paying customers that they and other riders are being treated fairly.	•		Fare policy equity	Metro
PULICY	Clearly state and consistently enforce policies. Develop fare enforcement policies that reflect MetroLink's planned introduction of the Gateway	Standard Operation Procedure for fare enforcement and oversight	Metro		
	Develop fare enforcement policies that reflect MetroLink's planned introduction of the Gateway Card and mobile ticketing application, including a fare enforcement application.	•		Approved citation in all jurisdictions Fare policy Fare policy equity Standard Operation Procedure for	Metro
	Use fare enforcement operations to help improve the perception of law and order on MetroLink, increase engagement with customers and use all personnel on the system to assist unfamiliar customers on how to use system and its ticketing mechanisms.	•		Field interviews, reports	Metro
CUSTOMER EXPERIENCE	Post signs at every entrance indicating that fares are required within fare zones and on transit vehicles. Note that fares are enforced.		1	Visual inspection	Metro
	Provide training for fare enforcement that leaves room for passenger education and fare purchasing.	•			Metro
	Use either agency personnel or a mix of agency personnel and contract security officers for fare enforcement.			Visual report	Metro
	Develop strategy of fare sweeps and de-emphasize targeted enforcement of fare evasion.	•		Standard Operation Procedure	Metro
OPERATIONAL	Evaluate applicability of targeted fare enforcement for MetroLink in areas where transit lines intersect for operational efficiency and/or where data identifies potential target areas for fare enforcement. Consider working with local police in its various jurisdictions to conduct joint sweeps.		A	Standard Operating Procedures	Metro/LE
APPROACH	Establish a desired inspection rate and use it to calculate the number of dedicated fare enforcement agents required to support MetroLink operations.	•		Fare policy Fare policy Fare policy equity Standard Operation Procedure for fare enforcement and oversight Fare policy Field interviews, reports Visual inspection Documented process (Standard Operation Procedure) Visual report Standard Operation Procedure Standard Operating Procedures Manpower model or other Training program Available equipment Fare enforcement procedures that address required technology Measurements	Metro
	Implement initial and refresher fare enforcement training programs that cover conducting fare inspections, providing customer service, and providing security for the system.	•		Training program	Metro
	Evaluate the type and number of hand-held validators needed for fare inspections, including local law enforcement personnel needs.	•		Available equipment	Metro
MANAGEMENT &	Consider deploying handheld devices used to validate fares.	•			Metro
MEASUREMENT	Measure fare evasion through their enforcement activities.	•		Measurements	Metro
	OVERA	LL SCORE			LE= Law Enforcement

Not Evidenced Started In Process (Action Needed to Complete) Present but Not Fully Realized Present and Fully Realized





CRIME PREVENTION THROUGH ENVIRONMENTAL DESIGN

	RECOMMENDATION	STATUS	OVERALL	OBJECTIVE EVIDENCE	RESPONSIBLE PARTY
SECURITY DESIGN	Develop and implement a security design criteria resource to assist in consistent security design principles and application. American Public Transportation Association (APTA) standards contain criteria that can be utilized.	⊕ ∤	1	Design criteria	Metro
	Update signage, including content and placement, to clarify how to use the system and the expectations of customers.			Signage updated	Metro
CICNACE	Make signage messaging, branding, and placement consistent along the entire system.			Signage standards	Metro
SIGNAGE	Remove unnecessary, redundant, and confusing signage.			Visual inspection	Metro
	Include signage requirements in the security design criteria resource.	1		Design criteria	Metro
WAYFINDING	Enhance wayfinding with clarified directions at stations and clearer station names.	(A	Visual inspection	Metro
WATFINDING	Provide customer service training that covers passenger wayfinding to internal and external MetroLink security personnel.	○ ↑		Training criteria and program	Metro
	Replace all remaining non-LED lights to enhance efficiency and color rendering.	(Visual inspection	Metro
LIGHTING	Implement maintenance program that identifies and replaces lighting without delay.	•		Maintenance Standard Operation Procedure	Metro
	Include lighting requirements for system elements in a security design criteria resource.	•		Design criteria	Metro
	Further evaluate site lines and implement design fixes where feasible (e.g., replace or relocate bulky station furnishings).	4		Visual inspection	Metro
SIGHT LINES	Work with marketing department to develop guidelines for advertisement placement strategies to prevent blockage of sight lines.	(4)		Design criteria	Metro
	Use supplement lighting to minimize shadows that obscure sightlines and station elements.	● ♠		Design criteria, Visual inspection	Metro
MAINTENANCE	Continue good maintenance practice, including active vegetation maintenance and graffiti removal, while enhancing focus on equipment maintenance and removing out-of-date messaging.			Design Criteria/Standard Operating Procedures	Metro
-	Communicate maintenance efforts with concrete timelines, as possible.	4		Maintenance schedule	Metro
	Develop and enforce clear and consistent "paid fare zones" by relocating Ticket Vending Machines and validators prior to the fare zone.	(4)		Visual inspection, design criteria	Metro
OWNERSHIP	Minimize dead space around the station platform entrances where loitering might impact customers.	•		Design criteria, responsible infrastructure person	Metro



Not Evidenced Started In Process (Action Needed to Complete) Present but Not Fully Realized Present and Fully Realized

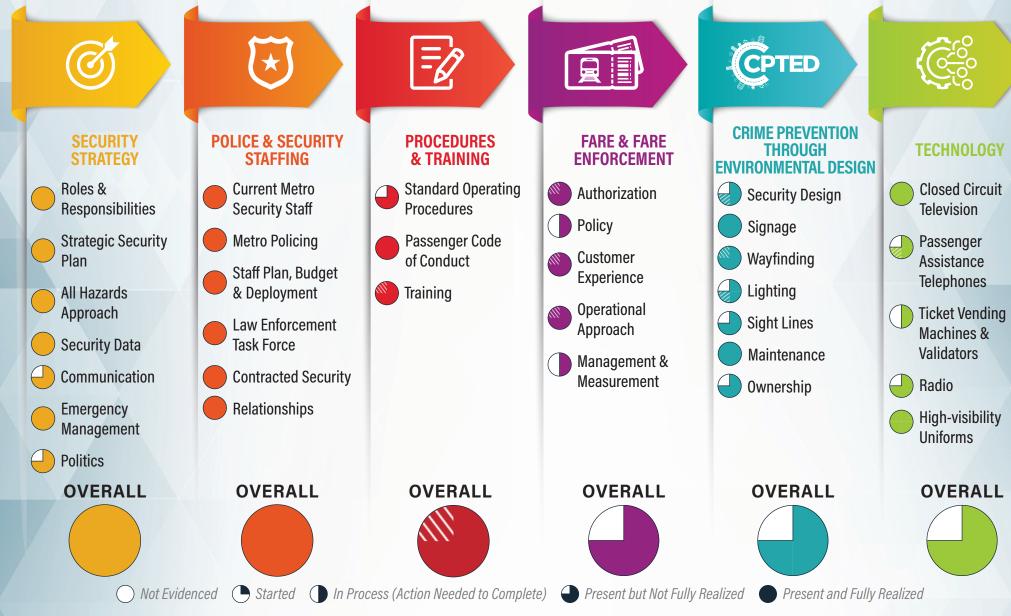


LE= Law Enforcement



	RECOMMENDATION	STATUS	OVERALL	OBJECTIVE EVIDENCE	RESPONSIBLE PARTY
	Clearly define how Metro wants to use CCTV and then identify which best practices apply.	4		Standard Operating Procedures, supporting personnel	Metro/LE
	Update the CCTV on MetroLink CCTV network to security standards. Pair CCTV with other technologies such as radio communications and silent alarms to create an effective security system.	⊕ ♠		Design Criteria	Metro
CLOSED CIRCUIT	Replace outdated, low-resolution cameras with high-resolution, variable view cameras.	⊕ ♠		Design Criteria	Metro
TELEVISION (CCTV)		1	Standard Operating Procedures	Metro	
	Be proactive with proper education, reference material, ethical vendors, and technology staff.	•		Security strategy that defined technology requirements for CCTV	Metro
	Continue to advance efforts to share CCTV access with the appropriate law enforcement agencies that works in conjunction with the transit agency security office.	•		Visual inspection	Metro/LE
PASSENGER ASSISTANCE & EMERGENCY PHONES	Further evaluate the design, placement, and functionality of existing passenger-assist telephones and emergency telphones and how that is influencing their level of effectiveness. Upgrade and add new telephones as needed.	₽	△ ↑	Design Criteria	Metro
TICKET VENDING	Support data collection and analysis and audits by tracking revenue and ticket sales by type.	•		Data/data analysis	Metro
MACHINES & VALIDATORS	Update the design, user interface, and placement of Ticket Vending Machines and ticket validators to facilitate fare enforcement.	•		Visual inspection, design criteria	Metro
	Implement redundant communication system technology, clearly establishing and practicing day- to-day and emergency radio procedures internally and with external partners.	○ ♠		Radio, equipment, Standard Operating Procedures, training	Metro/LE
RADIO	Finalize and implement the singular shared radio frequency that all safety and security personnel can use. Provide for the unified dispatch for security response.	•		Standard Operating Procedures	Metro/LE
	Develop communication protocol and standards that are strictly followed and enforced to create an effective and professional communication environment.	A		Standard Operating Procedures	Metro
l	All personnel—internal and external—must be trained to the same standards of use and operation of radio technology.	○ ↑		Training program	Metro/LE
HIGH-VISIBILITY UNIFORMS	Update or supplement uniforms with high-visibility components to increase the perception of presence on the system.	•		Visual inspection	Metro/LE
	OVERA	LL SCORE	4 †		LE= Law Enforcement

METRO SECURITY AT-A-GLANCE PROGRESS

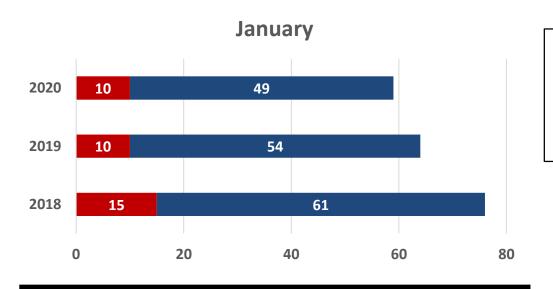


This summary was prepared as part of the East-West Gateway Council of Governments Phase II Comprehensive Security Program contract. Updates will be provided quarterly.

If you have questions about the scorecard or would like more information about the Metro Security Assessment or Strategy, please contact Marcie Meystrik at East-West Gateway Council of Governments (314) 421-4220 or go to www.ewgateway.org/metrolink-security

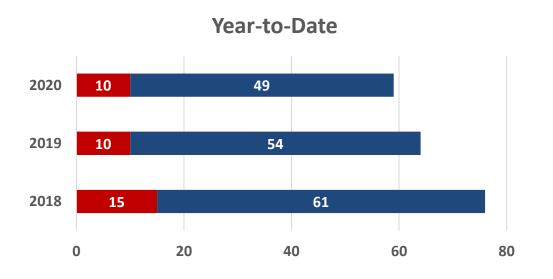
MetroLink Task Force Statistics January 2020

The information provided below is "unofficial" and not jurisdictional specific. Details or specifics related to the above information would need to be obtained by contacting the individual police departments (St. Louis County, St. Louis City, and St. Clair County) for any "official" statistics.



Notes:

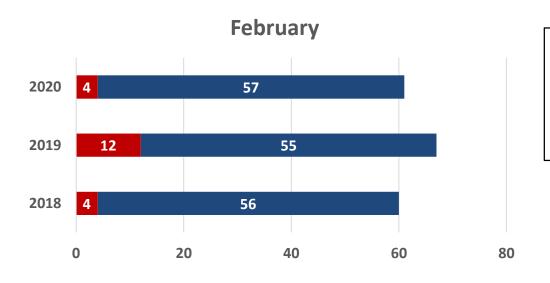
- MetroLink ridership increased 2.3% compared to January 2019.
- Year-To-Date (YTD) crimes per MetroLink boarding decreased 9.9% compared to 2019.



Part I Crime

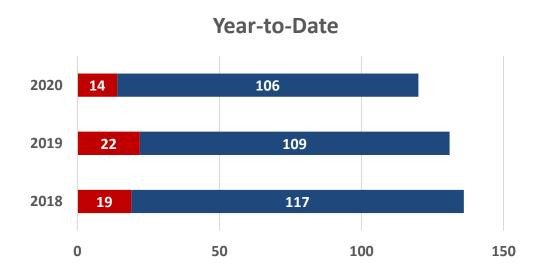
MetroLink Task Force Statistics February 2020

The information provided below is "unofficial" and not jurisdictional specific. Details or specifics related to the above information would need to be obtained by contacting the individual police departments (St. Louis County, St. Louis City, and St. Clair County) for any "official" statistics.



Notes:

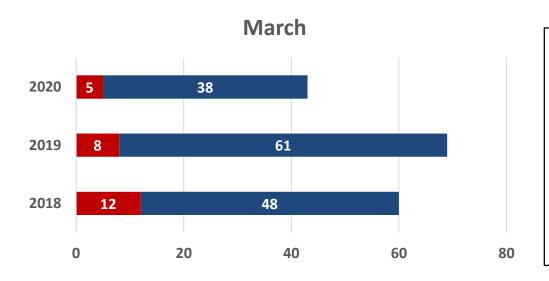
- MetroLink ridership increased 3.1% compared to February 2019.
- Year-To-Date (YTD) crimes per MetroLink boarding decreased 10.8% compared to 2019.



Part I Crime

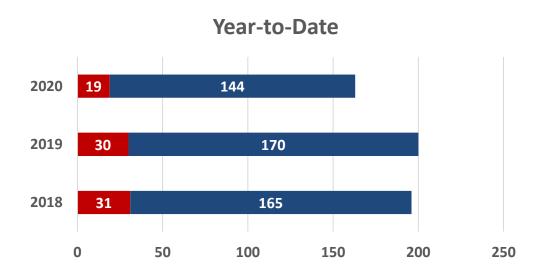
MetroLink Task Force Statistics March 2020

The information provided below is "unofficial" and not jurisdictional specific. Details or specifics related to the above information would need to be obtained by contacting the individual police departments (St. Louis County, St. Louis City, and St. Clair County) for any "official" statistics.



Notes:

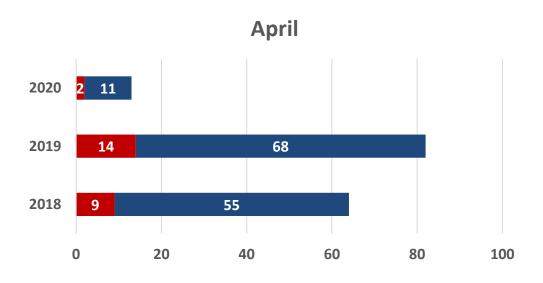
- The COVID-19 pandemic reached the Bi-State region around mid-March; schools/business began closing or moved to remote operations. "Stay at home" orders were implemented later in the month.
- MetroLink ridership decreased 30.4% compared to March 2019.
- Year-To-Date (YTD) crimes per MetroLink boarding decreased 10.4% compared to 2019.



Part I Crime

MetroLink Task Force Statistics April 2020

The information provided below is "unofficial" and not jurisdictional specific. Details or specifics related to the above information would need to be obtained by contacting the individual police departments (St. Louis County, St. Louis City, and St. Clair County) for any "official" statistics.



Notes:

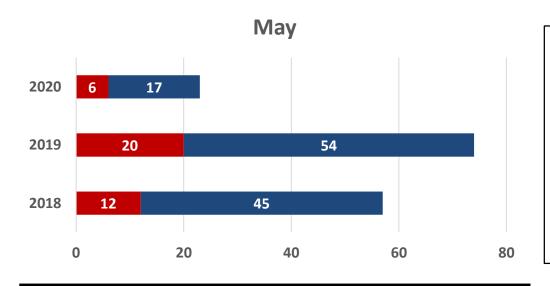
- The COVID-19 pandemic continues to impact the Bi-State region and "stay at home" orders remain in place.
- MetroLink ridership decreased 67.3% compared to April 2019.
- Year-To-Date (YTD) crimes per MetroLink boarding decreased 16.3% compared to 2019.



Part I Crime

MetroLink Task Force Statistics May 2020

The information provided below is "unofficial" and not jurisdictional specific. Details or specifics related to the above information would need to be obtained by contacting the individual police departments (St. Louis County, St. Louis City, and St. Clair County) for any "official" statistics.



Notes:

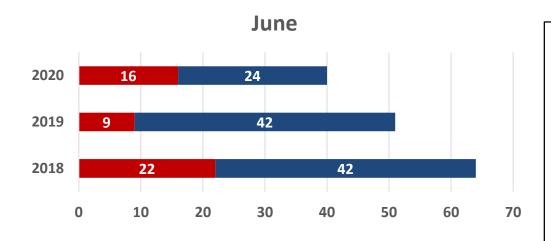
- The COVID-19 pandemic continues to impact the Bi-State region, "stay at home" orders continue into much of May; government officials begin to gradually reduce the restrictions towards the end of the month.
- MetroLink ridership decreased 65.3% compared to May 2019.
- Year-To-Date (YTD) crimes per MetroLink boarding decreased 15.2% compared to 2019.



Part I Crime

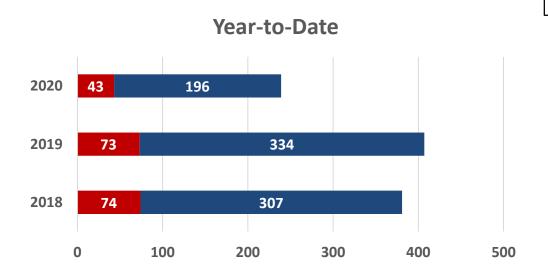
MetroLink Task Force Statistics June 2020

The information provided below is "unofficial" and not jurisdictional specific. Details or specifics related to the above information would need to be obtained by contacting the individual police departments (St. Louis County, St. Louis City, and St. Clair County) for any "official" statistics.



Notes:

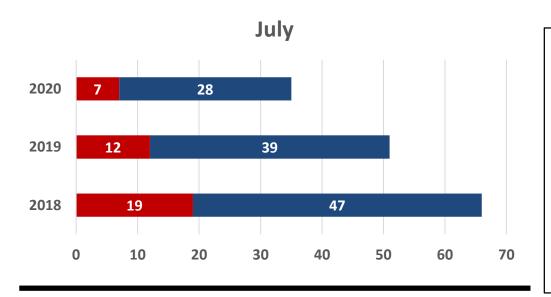
- The COVID-19 pandemic continues, many schools/business continue to operate remotely, some businesses begin to reopen under Health Department guidelines.
- MetroLink ridership decreased 63.6% compared to June 2019.
- Civil unrest erupted around the nation after the death of George Floyd; local communities reported an uptick in crime.
- Year-To-Date (YTD) crimes per MetroLink boarding decreased 2.8% compared to 2019.



Part I Crime

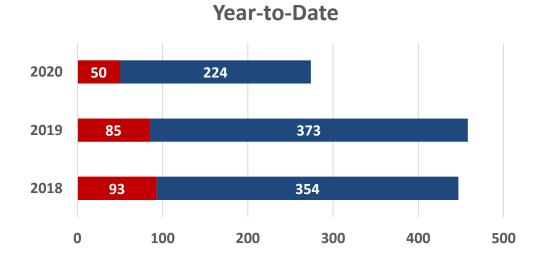
MetroLink Task Force Statistics July 2020

The information provided below is "unofficial" and not jurisdictional specific. Details or specifics related to the above information would need to be obtained by contacting the individual police departments (St. Louis County, St. Louis City, and St. Clair County) for any "official" statistics.



Notes:

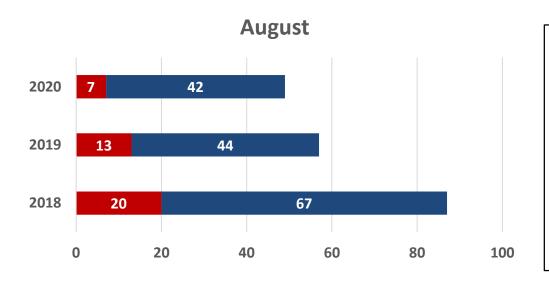
- The COVID-19 pandemic continues to impact the Bi-State region.
- MetroLink ridership decreased 58.5% compared to July 2019.
- Civil unrest grows across the nation with protest for Black Lives Matter and defunding the police. Local communities continue to report an increase in crime.
- Year-To-Date (YTD) crimes per MetroLink boarding increased 3.9% compared to 2019.



Part I Crime

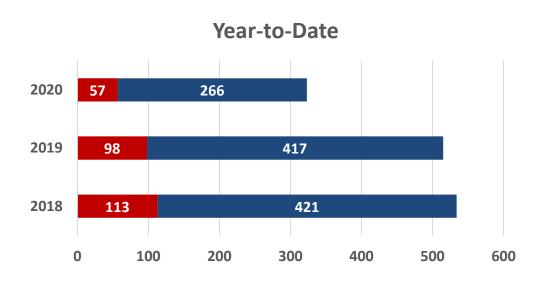
MetroLink Task Force Statistics August 2020

The information provided below is "unofficial" and not jurisdictional specific. Details or specifics related to the above information would need to be obtained by contacting the individual police departments (St. Louis County, St. Louis City, and St. Clair County) for any "official" statistics.



Notes:

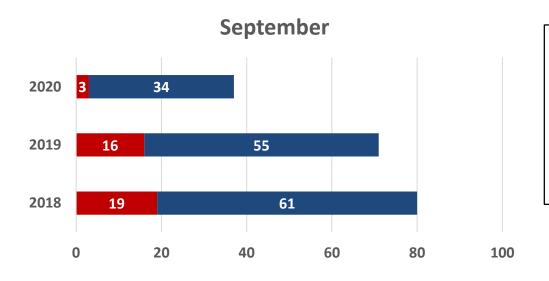
- The COVID-19 pandemic continues to impact the Bi-State region.
- MetroLink ridership decreased 60.4% compared to August 2019.
- Civil unrest and protests persist across the nation.
 Local communities continue to report an increase in crime.
- Year-To-Date (YTD) crimes per MetroLink boarding increased 13.7% compared to 2019.



Part I Crime

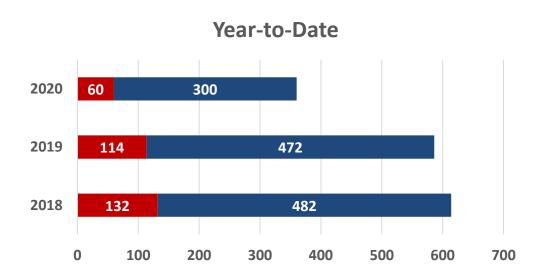
MetroLink Task Force Statistics September 2020

The information provided below is "unofficial" and not jurisdictional specific. Details or specifics related to the above information would need to be obtained by contacting the individual police departments (St. Louis County, St. Louis City, and St. Clair County) for any "official" statistics.



Notes:

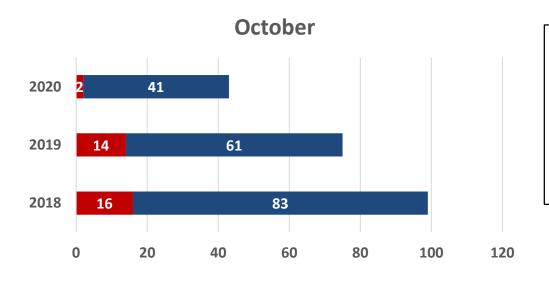
- The COVID-19 pandemic continues to impact the Bi-State region.
- MetroLink ridership decreased 56.9% compared to September 2019.
- Year-To-Date (YTD) crimes per MetroLink boarding increased 14.2% compared to 2019.



Part I Crime

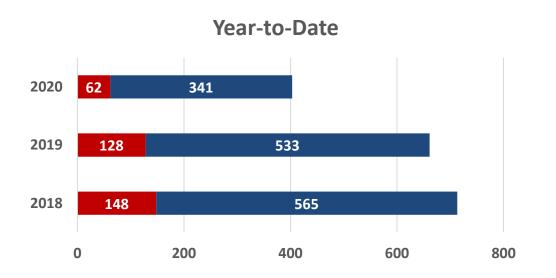
MetroLink Task Force Statistics October 2020

The information provided below is "unofficial" and not jurisdictional specific. Details or specifics related to the above information would need to be obtained by contacting the individual police departments (St. Louis County, St. Louis City, and St. Clair County) for any "official" statistics.



Notes:

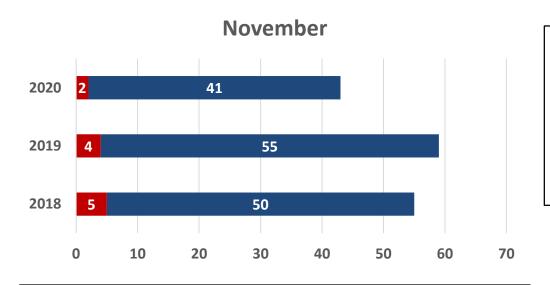
- The COVID-19 pandemic continues to impact the Bi-State region.
- MetroLink ridership decreased 57% compared to October 2019.
- Year-To-Date (YTD) crimes per MetroLink boarding increased 15.8% compared to 2019.



Part I Crime

MetroLink Task Force Statistics November 2020

The information provided below is "unofficial" and not jurisdictional specific. Details or specifics related to the above information would need to be obtained by contacting the individual police departments (St. Louis County, St. Louis City, and St. Clair County) for any "official" statistics.



Notes:

- The COVID-19 pandemic continues to impact the Bi-State region.
- MetroLink ridership decreased 55.3% compared to November 2019.
- Year-To-Date (YTD) crimes per MetroLink boarding increased 19.1% compared to 2019.



Part I Crime

Part I Crime

- Criminal Homicide
- Forcible Rape
- Robbery
- Aggravated Assault
- Burglary
- Larceny-theft (except motor vehicle theft)
- Motor Vehicle Theft
- Arson

- Other Assaults
- Forgery and Counterfeiting
- Fraud
- Embezzlement
- Stolen Property: Buying, Receiving, Possessing
- Vandalism
- Weapons: Carrying, Possessing, etc.
- Prostitution and Commercialized Vice
- Sex Offenses
- Drug Abuse Violations
- Gambling
- Offenses Against the Family and Children
- Driving Under the Influence
- Liquor Laws
- Drunkenness
- Disorderly Conduct
- Vagrancy
- All Other Offenses



Creating Solutions Across Jurisdictional Boundaries

Chair
Steve Ehlmann
County Executive
St. Charles County
Vice Chair

Kurt Prenzler Chairman Madison County Board

Lyda Krewson Mayor, City of St. Louis

2nd Vice Chair

Executive Committee

Tim Brinker Presiding Commissioner Franklin County

Vicki Koerber County Board Chairman Monroe County

Dennis Gannon County Executive, Jefferson County Mark A. Kern Chairman, St. Clair County Board Dr. Sam Page County Executive, St. Louis County

Members

Honorable Rita Heard Days Councilwoman, 1st Council District St. Louis County Robert Eastern III Mayor, City of East St. Louis

Mark Kupsky President, Southwestern Illinois Council of Mayors Cheryl Maguire Vice President, Southwestern Illinois Council of Mayors Robert Marquart Alderman, City of Union Franklin County

> Roy Mosley St. Clair County Lewis Reed President, Board of Aldermen City of St. Louis Herbert Simmons President, Southwestern Illinois Metropolitan & Regional Planning Commission Ruth Springer

Donald R. Summers, Jr. St. Louis County Michael Walters Madison County John White St. Charles County

Municipal League of Metro St. Louis

Regional Citizens
Barbara Geisman

C. William Grogan John A. Laker Ron Williams Non-voting Members

Holly Bieneman

Illinois Department of Transportation
Vacant
Illinois Department of Commerce
and Economic Opportunity
Patrick McKenna

Missouri Department of Transportation Taulby Roach Bi-State Development Aaron Willard Missouri Office of Administration

Executive Director

James M. Wild

Memo to: Board of Directors

From: Staff

Subject: Summary of Transportation Alternatives Program Project Applications

Date: January 13, 2021

East-West Gateway Council of Governments (EWG) announced a call for project applications for federal funding through the Transportation Alternatives Program (TAP) on June 4, 2020. TAP provides funding for on- and off-road pedestrian and bicycle facilities, community improvement activities, environmental mitigation activities, and safe routes to school projects. The project solicitation process concluded on August 20, 2020 when project applications were due. EWG received 12 TAP applications in Illinois requesting approximately \$4.4 million in federal funds and 30 TAP applications in Missouri requesting approximately \$21.5 million in federal funds.

Staff has completed the evaluation of TAP project applications and the Illinois and Missouri Transportation Planning Committees (TPC) made funding recommendations at their January 2021 meetings. The Illinois TPC recommended five projects at a cost of \$1.7 million in TAP funds. The Missouri TPC recommended 17 projects at a cost of \$11.4 million in TAP funds. Attachment A details the TPC recommendations by state.

The recommended projects will be posted to the EWG website for public comment. The public comment period begins on January 29, 2021 and ends on February 26, 2021. Following the public comment period, the recommended projects will be presented to the Board of Directors on March 31, 2021 for final approval and amendment into the FY 2021-2024 TIP.

Gateway Tower One Memorial Drive, Suite 1600 St. Louis, MO 63102-2451

314-421-4220 618-274-2750 Fax 314-231-6120

webmaster@ewgateway.org www.ewgateway.org

Attachment A: Illinois Transportation Planning Committee Recommendations Transportation Alternatives Program (TAP) - Sorted in Alphabetical Order by Sponsor

	Recommended For Funding								
County	Sponsor	ID Number	Project Title - Description	Federal Cost	Total Cost				
Madison	Alton		Rock Springs Rd/College Ave Shared Use Path - Rock Springs: Memorial Dr To Brown St - College At Rock Spr - Shared Use Path (10')	\$469,315	\$727,500				
Monroe	Columbia	7170B-22	GM&O Connector Shared Use Path - Cherry St To Centerville/Main St - Shared Use Path (10')	\$276,430	\$394,900				
St. Clair	Mascoutah	7170C-22	N. Jefferson Street (IL 4) Shared Use Path - Onyx Dr To Berm Trail - Shared Use Path (10')	\$324,012	\$405,016				
St. Clair	Swansea	7170D-23	Boul Avenue/IL 159 Sidewalk - Boul: Boul Ave Trail-IL 159; IL 159: Boul-Trailer Pk Ent Sidewalk (5-6') - Xing At IL 159	\$292,182	\$577,536				
Madison	Troy	7170E-24	US 40 Shared Use Path Extension - S. Main St To Creekside Dr (CA Henning Elem. School) - Shared Use Path (10')	\$378,300	\$540,700				
			Cumulative Cost	\$1,740,239	\$2,645,652				

	Not Recommended Due To Funding Constraints									
County	Sponsor	ID Number	Project Title - Description	Federal Cost	Total Cost					
Madison	Bethalto	8601	Erwin Plegge Expressway Shared Use Path, Ph. 1 - Old Bethalto Rd To Ashbrook St - Shared Use Path (10') - Sidewalk (5') Xing At Ashbrook	\$489,090	\$698,700					
St. Clair	Collinsville	8602	Carl Street/Hoecker Dr Sidewalk - Carl: Echo To North Of Morrison; Hoecker: Carl To Twin - Echo Elem. School - Sidewalk (5')	\$366,600	\$507,000					
Madison	Edwardsville	8604	IL 157 Shared Use Path - Enclave Blvd To Schwarz St - Shared Use Path (10')	\$412,880	\$516,100					
Madison	Godfrey	8605	FE Widman Shared Use Path - Lavista Park To Rocky Fork Rd At Church - Shared Use Path (10') - Xing At IL 3	\$500,000	\$1,921,100					
Madison	Highland	8606	IL 160 Sidewalk - Flax Dr To Troxler Ave - Sidewalk (6')	\$318,000	\$495,000					
Monroe	Monroe County	8608	IL 3 - At Country Club Lane/HH Road - Sidewalk (6') - Ped Xing	\$252,200	\$365,300					
St. Clair	Shiloh	8609	Frank Scott Pkwy Shared Use Path (Richland Creek Corridor) - Cromwell Ln To 700' West Of Green Mount Rd - Shared Use Path (10')	\$295,000	\$782,204					

Attachment A: Missouri Transportation Planning Committee Recommendations Transportation Alternatives Program (TAP) - Sorted in Alphabetical Order by Sponsor

Recommended For Funding								
County	Sponsor	ID Number	Project Title - Description	Federal Cost	Total Cost			
St. Charles	Augusta	7153-24	Green, Walnut, Ferry, Chestnut Sidewalks - Green: Locust-Walnut; Walnut: Jackson-Ferry - Ferry: Locust-Chestnut; Chestnut: Jackson-Ferry - Sidewalks	\$226,027	\$351,866			
St. Louis	Brentwood	7154-22	Deer Creek Greenway Connector - Brentwood: Marshall (Deer Creek Greenway) to Brazeau;Russell-Brentwood to Bremerton - Shared Use Path(12' Brentwood,8' Russell), Sidewalk	\$1,000,000	\$1,400,262			
St. Louis	Creve Coeur	7155-22	North New Ballas Sidewalk - Rocky Dr To 315' South Of Magna Carta Dr - Sidewalk	\$169,920	\$257,400			
Jefferson	De Soto	7156-22	Boyd Street Sidewalk - MO 21 To Thomas St - Sidewalk (6')	\$286,304	\$420,509			
Jefferson	Jefferson County	7157-22	High Ridge Blvd Sidewalk - Crossroads Plaza Ent. To Park Rd - Sidewalk (7') - Lighting - Xing At Community Ln	\$1,079,370	\$1,786,818			
St. Louis	Kirkwood	7158-22	Historic Amtrak Station Restoration - Restoration Of Train Station Constructed In 1893 Including Roof, Tuckpointing, HVAC, Window Restoration, Interior Improvements-Passenger Platform Cover - ADA Compliance	\$1,500,000	\$4,607,498			
St. Charles	Lake Saint Louis	7159-22	Lake Saint Louis Blvd Uptown Sidewalk - South Of Veterans Memorial Pkwy To Spillway Bridge - Sidewalks (6')	\$780,223	\$1,114,604			
Franklin	New Haven	7160-22	New Haven Middle School Shared Use Path - New Haven Park Trail To Middle School - Shared Use Path (10')	\$178,214	\$256,570			
St. Charles	O'Fallon	7161-22	Dardenne Greenway Connection - Phoenix Pkwy To Barat Haven Blvd - Shared Use Path (10') - Parking Lot (Locally Funded)	\$657,798	\$1,163,952			
St. Louis	Olivette	7162-22	Centennial Greenway, Phase 1- Warson Park To Dielman Rd - Shared Use Path (10- 12')	\$1,000,000	\$5,125,000			
Franklin	Pacific	7163-22	West Osage Street (Business Loop 44) - Noonan Plaza To I-44 Off Ramp; Western Ave To Viaduct St - Sidewalk (5')	\$215,706	\$340,411			
St. Charles	St. Charles	7164-22	Sibley Street/Lindenwood Avenue Sidewalk - Sibley: Duchesne - Lindenwood; Lindenwood: Alley- Elm - Sidewalk (5-6')	\$640,000	\$800,000			
St. Louis City	St. Louis	7165-22	Tucker Boulevard Cycle Track - Washington Ave To Chouteau Ave (MO 100) - Cycle Track (10') - Signal Updates - Bike Boxes - Ln Reconfig	\$1,120,000	\$1,400,000			
St. Louis	St. Louis County	7166-24	Larimore Road Sidewalk - Gerona Ct To Madrid/Trampe Ave - Sidewalk (5')	\$313,820	\$429,960			
St. Louis	St. Louis County	7167-22	Old Jamestown Rd Sidewalk, Ph. 3 - Jamestown Elem. School Entrance To Cedar Crest Creek Dr - Sidewalk (5')	\$637,710	\$797,150			
St. Charles	Wentzville	7168-22	Wentzville Parkway Sidewalk - W. Pearce Blvd To Veterans Memorial Pkwy - Sidewalk (6')	\$496,000	\$620,000			
St. Louis	Wildwood	7169-22	Old State Road Shared Use Path - Old State Place Dr To Nantucket Island Dr - Shared Use Path (10') - Connection To Waterfront Way	\$1,120,000	\$1,400,000			
	•	٠	Cumulative Cost	\$11,421,092	\$22,272,000			

Not Recommended Due To Funding Constraints									
County	Sponsor	ID Number	Project Title - Description	Federal Cost	Total Cost				
St. Louis	Breckenridge Hills	8501	Sims Avenue Sidewalk - Baltimore Ave To Benson Ave - Sidewalk (5')	\$647,600	\$809,500				
St. Louis	Chesterfield	8503	Schoettler Road/Schoettler Valley Dr - Sidewalk-Greenleaf Valley Dr To Windsor Valley Ct - Curb Ramps-Wayfinding Signs-Xings	\$649,350	\$999,000				
St. Charles	Cottleville	8504	Former Rt N - Meadowlake Dr To Dardenne Farms Dr - Shared Use Path (10')	\$95,760	\$135,400				
St. Charles	Dardenne Prairie	8506	Henning Road Shared Use Path - McCluer Rd To Weldon Spring Rd - Shared Use Path (8')	\$700,760	\$875,950				
St. Charles	Flint Hill	8508	Grothe Road Sidewalk - MO P To 0.15 Mi South - Sidewalk (5')	\$163,391	\$252,142				
St. Louis	Kirkwood	8511	Argonne Avenue Pedestrian Improvements - S. Clay Ave To S. Taylor Ave - Sidewalks (8') - Raised Xings - Bumpouts	\$1,002,796	\$1,388,495				
St. Charles	St. Charles	8518	Riverpointe Sidewalk & Katy Trail Bridge - Over Crystal Springs Creek - Bridge (15') - Sidewalk Connections (5')	\$656,000	\$1,020,000				
St. Charles	St. Charles County	8520	Boone Hays Trail (MO F) - Matson Park To Daniel Boone House - Shared Use Path (10')	\$1,882,444	\$2,743,055				
St. Charles	St. Peters	8524	Mexico Road Sidewalk - First Executive Ave To Jungermann Rd - Sidewalks (5-6')	\$1,005,424	\$1,256,780				
St. Charles	St. Peters	8525	Mid Rivers Mall Dr Shared Use Path - Former Rt N To MO 364 - Shared Use Path (8-10')	\$487,960	\$609,951				
St. Charles	St. Peters	8526	Executive Centre Parkway Shared Use Path - Spencer Rd To 0.15 Mi North Of Mexico Rd - Shared Use Path (10')	\$658,972	\$823,715				
Franklin	Washington	8527	Front Street Sidewalk - Stafford St To Jefferson St - Sidewalks (6') - Curb & Gutter	\$658,850	\$956,063				

Project Application Withdrawn By Sponsor								
County	Sponsor	ID Number	Project Title - Description	Federal Cost	Total Cost			
St. Louis City	Great Rivers	8509	Brickline Greenway - Taylor To Boyle & Sarah To Vandeventer - Shared Use Path	\$1,500,000	\$6,272,000			
	Greenway		(11')					



Creating Solutions Across Jurisdictional Boundaries

Chair Steve Ehlmann County Executive St. Charles County

Vice Chair Kurt Prenzler Chairman

Chairman Madison County Board

2nd Vice Chair Lyda Krewson Mayor, City of St. Louis

Executive Committee

Tim Brinker Presiding Commissioner Franklin County

Vicki Koerber County Board Chairman Monroe County

Dennis Gannon County Executive, Jefferson County Mark A. Kern Chairman, St. Clair County Board

Dr. Sam Page County Executive, St. Louis County

Members

Honorable Rita Heard Days Councilwoman, 1st Council District St. Louis County Robert Eastern III Mayor, City of East St. Louis

Mayor, City of East St. Louis

Mark Kupsky
President, Southwestern Illinois
Council of Mayors
Cheryl Maguire
Vice President, Southwestern Illinois
Council of Mayors
Robert Marquart
Alderman, City of Union
Franklin County

Roy Mosley
St. Clair County
Lewis Reed
President, Board of Aldermen
City of St. Louis
Herbert Simmons
President, Southwestern Illinois
Metropolitan & Regional
Planning Commission
Ruth Springer

Municipal League of Metro St. Louis

Donald R. Summers, Jr.
St. Louis County

Michael Walters

Madison County

John White

St. Charles County

Regional Citizens Barbara Geisman C. William Grogan John A. Laker Ron Williams

James M. Wild

Non-voting Members Holly Bieneman Illinois Department of Transportation

Illinois Department of Commerce
and Economic Opportunity
Patrick McKenna
Missouri Department of Transportation
Taulby Roach
Bi-State Development
Aaron Willard
Missouri Office of Administration

Frecutive Director

Memo to: Board of Directors

From: Staff

Subject: Modification to the FY 2021-2024 Transportation Improvement Program,

Connected 2045, and the Related Air Quality Conformity Determination –

Section 5310 Program

Date: January 13, 2021

East-West Gateway Council of Governments is requesting to revise the FY 2021-2024 Transportation Improvement Program (TIP), *Connected2045*, and the related Air Quality Conformity Determination to add 13 new projects.

Section 5310

East-West Gateway Council of Governments (EWG) released a solicitation on August 25, 2020 for projects seeking Enhanced Mobility of Seniors and Individuals with Disabilities (Section 5310) program funding. The Section 5310 program provides funding to help improve the mobility of seniors and individuals with disabilities by removing barriers to transportation services and expanding the available transportation options. Section 5310 funds are apportioned to the St. Louis, MO-IL Urbanized Area (UZA). Approximately \$1.6 million is available for this solicitation in estimated FY 2021 funds. Final FY 2021 funding amounts are expected to be released in early 2021.

The Illinois Department of Transportation (IDOT) is responsible for the solicitation and selection of Section 5310 Traditional projects in the Illinois portion of the St. Louis UZA through the IDOT Consolidated Vehicle Procurement (CVP) program. IDOT has not announced when their next solicitation will occur, but it is expected in early 2021. After IDOT has an approved CVP program, those projects will be amended to the TIP.

Federal law requires that not less than 55 percent of the Section 5310 funds be available for the Traditional projects and the remaining 45 percent may be used for New Freedom Type projects. Traditional projects include the acquisition of accessible vehicles and related equipment used to transport seniors and individuals with disabilities. New Freedom Type projects include 1) public transportation projects that exceed the requirements of the Americans with Disabilities Act of 1990 (ADA), 2) public transportation projects that improve access to fixed-route service, and 3) alternatives to public transportation that assist seniors and individuals with disabilities. The Section 5310 program requires a 20 percent local match for capital and mobility management projects and a 50 percent local match for operating projects. Eligible sponsors include non-profit organizations, local public entities, and operators of public transportation services.

Gateway Tower One Memorial Drive, Suite 1600 St. Louis. MO 63102-2451

314-421-4220 618-274-2750 Fax 314-231-6120

webmaster@ewgateway.org www.ewgateway.org Board of Directors January 13, 2021 Page 2

Section 5310 projects selected for funding must be included in a locally developed, coordinated public transit-human services transportation plan. EWG's Coordinated Human Services Transportation Plan (CHSTP) identifies the transportation needs of seniors and individuals with disabilities and provides strategies for meeting those needs. The CHSTP was updated and approved by the Board of Directors in May 2020 in accordance with the federal requirements.

Section 5310 applications were due on October 9, 2020. At the conclusion of the solicitation period, EWG staff received 15 Section 5310 applications requesting \$1,921,480 in federal funds. Projects proposed for funding were reviewed by EWG staff and evaluated based on the criteria established in the CHSTP. Thirteen (13) projects are recommended, totaling \$1,596,163 in federal funds. The Section 5310 projects are included in Attachment A.

In the event that available FY 2021 funds are greater than estimated, a contingency list of projects to be recommended is included below.

Project Sponsor	Project Description	Federal Requested	Local Match	Total Project Cost
OATS	1 year operating assistance – St. Louis and St. Charles counties	\$25,000	\$25,000	\$50,000

A public comment period was open from December 7, 2019 to January 7, 2021. EWG did not receive any comments on the program.

Staff Recommendation: EWG staff recommends that the FY 2021-2024 TIP, *Connected2045*, and the related Air Quality Conformity Determination be revised to add 13 new Section 5310 projects as detailed in Attachment A. In addition, staff recommends authorization to include the project on the contingency list up to the amount of FY 2021 funds available. These projects are exempt with respect to air quality in accordance with federal regulations (40 CFR 93.126).

FISCAL YEARS 2021-2024 TRANSPORTATION IMPROVEMENT PROGRAM ATTACHMENT A

COUNTY: JEFFERSON

ID	ORGANIZATION NAME/PROJECT TITLE/DESC	FUNDING CAT				2021-2024 TOTAL	2021	2022	2023	2024
7152D-2	7152D-21 OATS/JEFFCO EXPRESS OPERATING ASSISTANCE THREE YEARS OPERATING ASSISTANCE		Transit Operatin	g Asst.	PE ROW IMPL	\$0 \$0 \$336,780	\$0 \$0 \$336,780	\$0 \$0 \$0	\$0 \$0 \$0	\$0 \$0 \$0
	LENGTH (mi): 0 AIR QUALITY STAT: Exempt - 93.126 PROJ PURPOSE: Access to Opportunity		Federal: State: Local:	\$168,390 \$0 \$168,390	TOTAL ESTIMAT	\$336,780 FED TOTAL PRO	\$336,780 DJECT COST: \$336	\$0 5,780	\$0	\$0
7151G-2	7151G-21 PONYBIRD VEHICLE ACQUISITION ONE MEDIUM-ROOF LONG CONVERSION VAN		Transit Capital I	mps.	PE ROW IMPL	\$0 \$0 \$60,492	\$0 \$0 \$60,492	\$0 \$0 \$0	\$0 \$0 \$0	\$0 \$0 \$0
	LENGTH (mi): 0 AIR QUALITY STAT: Exempt - 93.126 PROJ PURPOSE: Access to Opportunity		Federal: State: Local:	\$48,393 \$0 \$12,099	TOTAL ESTIMAT	\$60,492 TED TOTAL PRO	\$60,492 DJECT COST: \$60,4	\$0 492	\$0	\$0

COUNTY: MULTI-COUNTY-M

ID	ORGANIZATION NAME/PROJECT TITLE/DESC	FUNDING CAT	IMPRO	OVEMENTS		2021-2024 TOTAL	2021	2022	2023	2024
7152A-2	1 BI-STATE DEVELOPMENT/METRO DEMAND RESPONSE PROGRAM EXPANSION ONE YEAR	S5310	Transit Capital I	mps.	PE ROW IMPL	\$0 \$0 \$520,000	\$0 \$0 \$520,000	\$0 \$0 \$0	\$0 \$0 \$0	\$0 \$0 \$0
	LENGTH (mi): 0 AIR QUALITY STAT: Exempt - 93.126 PROJ PURPOSE: Access to Opportunity		Federal: State: Local:	\$364,000 \$0 \$156,000	TOTAL ESTIMA	\$520,000 IED TOTAL PRO	\$520,000 DJECT COST: \$520	\$0,000	\$0	\$0
V	I CITY SENIORS VEHICLE ACQUISITION ONE MEDIUM-ROOF LONG CONVERSION VAN	S5310	Transit Capital I	mps.	PE ROW IMPL	\$0 \$0 \$60,492	\$0 \$0 \$60,492	\$0 \$0 \$0	\$0 \$0 \$0	\$0 \$0 \$0
	LENGTH (mi): 0 AIR QUALITY STAT: Exempt - 93.126 PROJ PURPOSE: Access to Opportunity		Federal: State: Local:	\$48,393 \$0 \$12,099	TOTAL ESTIMAT	\$60,492 TED TOTAL PRO	\$60,492 DJECT COST: \$60,	\$0	\$0	\$0
7151D-2	I INDEPENDENCE CENTER VEHICLE ACQUISITION ONE LOWERED FLOOR ACCESSIBLE MINIVAN	S5310	Transit Capital I	mps.	PE ROW IMPL	\$0 \$0 \$43,099	\$0 \$0 \$43,099	\$0 \$0 \$0	\$0 \$0 \$0	\$0 \$0 \$0
	LENGTH (mi): 0 AIR QUALITY STAT: Exempt - 93.126 PROJ PURPOSE: Access to Opportunity		Federal: State: Local:	\$34,479 \$0 \$8,620	TOTAL ESTIMAT	\$43,099 TED TOTAL PRO	\$43,099 DJECT COST: \$43,0	\$0 099	\$0	\$0
7151F-21	OATS VEHICLE ACQUISITION TEN WIDE BODY CUTAWAYS AND EQUIPMENT	S5310	Transit Capital I	mps.	PE ROW IMPL	\$0 \$0 \$716,040	\$0 \$0 \$716,040	\$0 \$0 \$0	\$0 \$0 \$0	\$0 \$0 \$0
	LENGTH (mi): 0 AIR QUALITY STAT: Exempt - 93.126 PROJ PURPOSE: Access to Opportunity		Federal: State: Local:	\$572,832 \$0 \$143,208	TOTAL ESTIMAT	\$716,040 FED TOTAL PRO	\$716,040 DJECT COST: \$710	\$0 6,040	\$0	\$0
7151H-2	1 ST. ELIZABETH ADULT DAYCARE VEHICLE ACQUISITION ONE 15 PASSENGER VAN, ONE LOWERED FLOOR ACCESSIBLE MINIVAN	S5310	Transit Capital I	mps.	PE ROW IMPL	\$0 \$0 \$73,620	\$0 \$0 \$73,620	\$0 \$0 \$0	\$0 \$0 \$0	\$0 \$0 \$0
	LENGTH (mi): 0 AIR QUALITY STAT: Exempt - 93.126 PROJ PURPOSE: Access to Opportunity		Federal: State: Local:	\$58,896 \$0 \$14,724	TOTAL ESTIMAT	\$73,620 FED TOTAL PRO	\$73,620 DJECT COST: \$73,	\$0 620	\$0	\$0

COUNTY: MULTI-COUNTY-M

ID	ORGANIZATION NAME/PROJECT TITLE/DESC	FUNDING CAT		VEMENTS		2021-2024 TOTAL	2021	2022	2023	2024
7152E-2	21 STL SOCIETY FOR BLIND/VISUALLY IMPAIRED OPERATING ASSISTANCE THREE YEARS OPERATING ASSISTANCE	S5310	Transit Operating	g Asst.	PE ROW IMPL	\$0 \$0 \$167,480	\$0 \$0 \$167,480	\$0 \$0 \$0	\$0 \$0 \$0	\$0 \$0 \$0
	LENGTH (mi): 0 AIR QUALITY STAT: Exempt - 93.126 PROJ PURPOSE: Access to Opportunity		Federal: State: Local:	\$83,740 \$0 \$83,740	TOTAL ESTIMAT	\$167,480 FED TOTAL PRO	\$167,480 DJECT COST: \$167	\$0 ,480	\$0	\$0

COUNTY: ST. CHARLES

ID	ORGANIZATION NAME/PROJECT TITLE/DESC	FUNDING CAT	IMPROV	EMENTS		2021-2024 TOTAL	2021	2022	2023	2024
7151B-21 COMMUNITY LIVING VEHICLE ACQUISITION ONE MEDIUM-ROOF LONG CONVERSION VAN		S5310	Transit Capital Im	ps.	PE ROW IMPL	\$0 \$0 \$58,792	\$0 \$0 \$58,792	\$0 \$0 \$0	\$0 \$0 \$0	\$0 \$0 \$0
	LENGTH (mi): 0 AIR QUALITY STAT: Exempt - 93.126		Federal: State:	\$47,033 \$0	TOTAL	\$58,792	\$58,792	\$0	\$0	\$0
	PROJ PURPOSE: Access to Opportunity		Local:	\$11,759	ESTIMAT	ED TOTAL PRO	JECT COST: \$58,	792		
7151C-21	7151C-21 EMMAUS HOMES VEHICLE ACQUISITION TWO LOWERED FLOOR ACCESSIBLE MINIVANS		Transit Capital Im	ps.	PE ROW IMPL	\$0 \$0 \$83,110	\$0 \$0 \$83,110	\$0 \$0 \$0	\$0 \$0 \$0	\$0 \$0 \$0
	LENGTH (mi): 0 AIR QUALITY STAT: Exempt - 93.126		Federal: State:	\$66,488 \$0	TOTAL	\$83,110	\$83,110	\$0	\$0	\$0
	PROJ PURPOSE: Access to Opportunity		Local:	\$16,622	ESTIMAT	ED TOTAL PRO	JECT COST: \$83,	110		
7152B-21	ITN GATEWAY - ST. CHARLES OPERATING ASSISTANCE ONE YEAR OPERATING ASSISTANCE	S5310	Transit Operating	Asst.	PE ROW IMPL	\$0 \$0 \$81,850	\$0 \$0 \$81,850	\$0 \$0 \$0	\$0 \$0 \$0	\$0 \$0 \$0
	LENGTH (mi): 0 AIR QUALITY STAT: Exempt - 93.126		Federal: State:	\$40,925 \$0	TOTAL	\$81,850	\$81,850	\$0	\$0	\$0
	PROJ PURPOSE: Access to Opportunity		Local:	\$40,925	ESTIMAT	ED TOTAL PRO	JECT COST: \$81,	850		
7151E-21	ITN GATEWAY - ST. CHARLES VEHICLE ACQUISITION ONE LOWERED FLOOR ACCESSIBLE MINIVAN	S5310	Transit Capital Im	ps.	PE ROW IMPL	\$0 \$0 \$41,555	\$0 \$0 \$41,555	\$0 \$0 \$0	\$0 \$0 \$0	\$0 \$0 \$0
	LENGTH (mi): 0 AIR QUALITY STAT: Exempt - 93.126		Federal: State:	\$33,244 \$0	TOTAL	\$41,555	\$41,555	\$0	\$0	\$0
	PROJ PURPOSE: Access to Opportunity		Local:	\$8,311	ESTIMAT	ED TOTAL PROJ	ECT COST: \$41,5	555		

COUNTY: ST. LOUIS

ID	ORGANIZATION NAME/PROJECT TITLE/DESC	FUNDING CAT		VEMENTS		2021-2024 TOTAL	2021	2022	2023	2024
7152C-2	1 ITN GATEWAY - ST. LOUIS OPERATING ASSISTANCE ONE YEAR OPERATING ASSISTANCE	S5310	Transit Operating	g Asst.	PE ROW IMPL	\$0 \$0 \$58,700	\$0 \$0 \$58,700	\$0 \$0 \$0	\$0 \$0 \$0	\$0 \$0 \$0
	LENGTH (mi): 0 AIR QUALITY STAT: Exempt - 93.126 PROJ PURPOSE: Access to Opportunity		Federal: State: Local:	\$29,350 \$0 \$29,350	TOTAL ESTIMAT	\$58,700 ED TOTAL PRO	\$58,700 JECT COST: \$58,	\$0 700	\$0	\$0



Creating Solutions Across Jurisdictional Boundaries

Chair

Steve Ehlmann County Executive St. Charles County

Vice Chair Kurt Prenzler Chairman Madison County Board

2nd Vice Chair Lyda Krewson Mayor, City of St. Louis

Executive Committee

Tim Brinker Presiding Commissioner Franklin County

Vicki Koerber County Board Chairman Monroe County

Dennis Gannon
County Executive, Jefferson County
Mark A. Kern
Chairman, St. Clair County Board
Dr. Sam Page
County Executive, St. Louis County

Members

Honorable Rita Heard Days Councilwoman, 1st Council District St. Louis County Robert Eastern III Mayor, City of East St. Louis

President, Southwestern Illinois
Council of Mayors
Cheryl Maguire
Vice President, Southwestern Illinois
Council of Mayors
Robert Marquart
Alderman, City of Union
Franklin County
Rov Mosley

Roy Mosley
St. Clair County
Lewis Reed
President, Board of Aldermen
City of St. Louis
Herbert Simmons
President, Southwestern Illinois
Metropolitan & Regional
Planning Commission
Ruth Springer

Municipal League of Metro St. Louis

Donald R. Summers, Jr.
St. Louis County
Michael Walters
Madison County
John White
St. Charles County

Regional Citizens
Barbara Geisman
C. William Grogan

John A. Laker Ron Williams

James M. Wild

Non-voting Members
Holly Bieneman
Illinois Department of Transportation
Vacant
Illinois Department of Commerce
and Economic Opportunity
Patrick McKenna

Patrick McKenna
Missouri Department of Transportation
Taulby Roach
Bi-State Development
Aaron Willard
Missouri Office of Administration

Executive Director

Memo to: Board of Directors

From: Staff

Subject: Modifications to the FY 2021-2024 Transportation Improvement

Program (TIP), Connected 2045, and the Related Air Quality Conformity

Determination – Requested by Missouri and Illinois Sponsors

Date: January 13, 2021

The Illinois Department of Transportation (IDOT), Jefferson County, Missouri Department of Transportation (MoDOT), and Monroe County have requested to amend the FY 2021-2024 TIP, *Connected2045*, and related Air Quality Conformity Determination. In all, they are requesting to add 11 new projects, modify three existing projects and add five scoping projects. This memo outlines the requested changes.

Illinois New Projects

IDOT has requested to add five new projects. Funding for these projects is coming from a combination of sources including the district safety set-aside (TIP# 7144C), cost savings from other projects during the current fiscal year (TIP# 7146E & 7146F), and from the FY 2022 state program (TIP# 7146G & 7146H). The amendment requests for these five projects were identified after the IDOT program was released in July 2020 and therefore were not included in the mid-year IDOT amendment which is also presented this month.

Monroe County has requested to add one new project. This project is funded through the Highway Safety Improvement Program (HSIP), which is administered by IDOT. The purpose of the HSIP is to achieve a significant reduction in traffic fatalities and serious injuries on all public roads. HSIP projects are selected after a statewide review and competition.

These projects are summarized on the following table:

New Projects - Illinois								
Sponsor / TIP #	Federal Cost	Total Cost						
IDOT/ 7144C-21	IL 161 – IL 159 to SWIC/YMCA entrance	Traffic signal modernization	St. Clair	\$950,000	\$1,056,000			

Gateway Tower One Memorial Drive, Suite 1600 St. Louis, MO 63102-2451

314-421-4220 618-274-2750 Fax 314-231-6120

	New Projects - Illinois								
Sponsor / TIP #	Title – Limits	Description of Work	County	Federal Cost	Total Cost				
IDOT/ 7146E-21	West Highway 50 – EB I-64 Ramps to 0.1 mi w/o Schantz Rd	Resurfacing	St. Clair	\$800,000	\$1,000,000				
IDOT/ 7146F-21	I-70 – Approach to Mississippi River	Bridge joint repair	St. Clair	\$675,000	\$750,000				
IDOT/ 7146G-21	IL 111 over UP RR and Poag Rd/NW RR	Bridge and joint repair, deck overlay	Madison	\$1,840,000	\$2,300,000				
IDOT/ 7146H-21	IL 111 over NW/CNG RR and bike trail	Bridge and joint repair, deck overlay	Madison	\$1,200,000	\$1,500,000				
Monroe County / 5509-12	HH Road – Waterloo west city limits to 0.3 miles west	Reconstruction, realign curves, shoulders	Monroe	\$573,300	\$637,000				
		<u> </u>	TOTAL:	\$6,038,000	\$7,243,000				

Illinois Modified Projects

IDOT has requested to modify three projects currently programmed in the FY 2021-2024 TIP to increase the cost due to an updated engineer's estimate. The increase in cost will be funded through cost savings from other projects in the current fiscal year.

These projects are summarized below:

Modified Projects - Illinois								
Sponsor / TIP # / County	Project Title - Limits	Description of Work	Current Cost / Revised Cost	Reason for Change				
IDOT /	US 67/ IL 111 –	ADA	\$250,000 /	Cost increase greater				
7143A-21 /	Winter Ln to	improvements	\$350,000	than 15% due to revised				
Madison	Southmoor Dr			engineering estimate				
	in Godfrey			(more curb ramps than				
				anticipated).				
IDOT /	I-55 at IL 143	High mast light	\$400,000/	Cost increase greater				
7100M-21 /		tower replacement	\$557,000	than 15% due to revised				
Madison				engineering estimate				
IDOT /	I-55/ I-64 at St.	Bridge painting	\$750,000/	Cost increase greater				
7100Z-21 /	Clair Ave and		\$960,000	than 15% - increasing				
Madison	IC RR			number of bridges from				
				two to three.				

Missouri New Projects

Jefferson County is requesting to add one new project for a bridge replacement (TIP# 5189D). Funding for this project is coming from MoDOT's Off-system Bridge Program (BRO). BRO funds are allocated to a county based on the square footage of locally maintained deficient bridges in the county.

MoDOT has requested to add four new projects. Funding for these projects is coming from a combination of operations budget (TIP# 5309 & 6992T), Cost Share (6806EE), or the district safety project set-aside (TIP# 6992S). St. Louis County is contributing the matching funds for TIP# 6992S.

These projects are summarized below:

		New Projects - Misso	ouri		
Sponsor / TIP #	Title – Limits	Description of Work	County	Federal Cost	Total Cost
Jefferson County/ 5189D-21	Sycamore Ln bridge over Bear Creek	Bridge replacement	Jefferson	\$425,182	\$531,478
MoDOT / 5309-11	I-170 – north of Clayton Rd	Construct driveway to restore utility access cut-off by soundwall construction	St. Louis	\$76,800	\$96,000
MoDOT / 6806EE-21	Cave Springs to Fairgrounds – Corridor improvements and bridge rehabilitation	Payment to St. Charles County	St. Charles	\$0	\$7,500,000
MoDOT / 6992S-21	Safety improvements at various locations in St. Louis County	Potential design-build	St. Louis	\$2,758,000	\$4,326,000
MoDOT / 6992T-21	MO 21 at MO 110/ Liberty School Rd	New traffic signal	Jefferson	\$347,400	\$386,000
			TOTAL:	\$3,607,382	\$6,839,478

Missouri Scoping Projects

MoDOT has requested to add five scoping projects. MoDOT intends to use advance construction¹ for two scoping projects (TIP# 6992W and 6992X), meaning that they initially will be funded with 100 percent state funds from MoDOT's operations budget until federal funds become available. MoDOT's scoping policy is intended to ensure that projects have defined scopes and construction cost estimates before they are committed to the TIP. At this time, there is no construction funding committed to these projects and the projects entail preliminary engineering only (30 percent engineering).

These projects are summarized below:

	Scoping Projects - Missouri									
Sponsor / TIP #/ County	Title – Limits	Description of Work	County	Fed/Total Cost for Design	Est. Cost Range for Construction					
MoDOT/ 6992U-21	US 67 – MO 367 to Mississippi River	Pavement and bridge improvements	Multi- County- MO	\$680,000/ \$850,000	\$5 million to \$10 million					
MoDOT/ 6992V-21	MO D over railroad tracks w/o Walton St, UP RR, River Des Peres, and MetroLink	Bridge improvements	St. Louis	\$200,000/ \$250,000	\$1 million to \$2 million					
MoDOT/ 6992W-21	MO N – Hawkesbury Dr to MO 115	Pavement resurfacing and ADA transition plan improvements	St. Louis	\$0/ \$450,000	No Cost Available					
MoDOT/ 6992X-21	I-170 at US 67, MO AC, MO N	Culvert and bridge rehabilitations	St. Louis	\$0/ \$150,000	\$1 million to \$2 million					
MoDOT/ 6992Y-21	On-call inspections at various locations	Utility permit inspections	Multi- County- MO	\$0/ \$300,000	No Cost Available					

Staff Recommendation: Staff recommends that the FY 2021-2024 TIP, *Connected2045*, and related Air Quality Conformity Determination be revised to add 11 new projects, modify three existing projects, and add five scoping projects as summarized above and detailed in the attachment. These projects are not regionally significant or exempt with respect to air quality in accordance with federal regulations (40 CFR 93.126).

¹ Advance construction is a mechanism that enables a sponsor to start construction using non-federal funds, with the understanding that it may later convert the project to federal-aid funding and receive federal reimbursement. To be eligible for conversion, the project must qualify for federal funds.

Amendment # 0121-026 TIP # 7144C-21 Sponsor # C-98-073-21

PROJECT

SPONSOR: IDOT

ACTION

REQUESTED: Revise FY 2021 of the FY 2021-2024 TIP to add a project

TITLE: IL 161

LIMITS: IL 159 to SWIC/YMCA entrance

DESCRIPTION: Traffic signal modernization

COUNTY: St. Clair

FUNDING

SOURCE: Highway Safety Improvement Program (HSIP)

	Federal	Match	Total
PE	\$0	\$0	\$0
ROW	\$0	\$0	\$0
Implementation	\$950,000	\$106,000	\$1,056,000
Total	\$950,000	\$106,000	\$1,056,000

AIR QUALITY

CONFORMITY: Exempt – Highway Safety Improvement Program

implementation (§ 93.126)

STAFF

Amendment # 0121-027 TIP # 7146E-21 Sponsor # C-98-081-21

PROJECT

SPONSOR: IDOT

ACTION

REQUESTED: Revise FY 2021 of the FY 2021-2024 TIP to add a project

TITLE: West Highway 50

LIMITS: Eastbound I-64 ramps to 0.1 mi west of Schantz Rd

DESCRIPTION: Resurfacing

COUNTY: St. Clair

FUNDING

SOURCE: Surface Transportation Block Grant Program (STBG)

	Federal	Match	Total
PE	\$0	\$0	\$0
ROW	\$0	\$0	\$0
Implementation	\$800,000	\$200,000	\$1,000,000
Total	\$800,000	\$200,000	\$1,000,000

AIR QUALITY

CONFORMITY: Exempt – Pavement resurfacing and/or rehabilitation (§

93.126)

STAFF

Amendment # 0121-028 TIP # 7146F-21 Sponsor # C-98-079-21

PROJECT

SPONSOR: IDOT

ACTION

REQUESTED: Revise FY 2021 of the FY 2021-2024 TIP to add a project

TITLE: I-70

LIMITS: Approach to Mississippi River

DESCRIPTION: Bridge joint repair

COUNTY: St. Clair

FUNDING

SOURCE: National Highway Performance Program (NHPP)

_	Federal	Match	Total
PE	\$0	\$0	\$0
ROW	\$0	\$0	\$0
Implementation	\$675,000	\$75,000	\$750,000
Total	\$675,000	\$75,000	\$750,000

AIR QUALITY

CONFORMITY: Exempt – Widening narrow pavements or reconstructing

bridges (no additional travel lanes) (§ 93.126)

STAFF

Amendment # 0121-029 TIP # 7146G-21 Sponsor # C-98-057-20

PROJECT

SPONSOR: IDOT

ACTION

REQUESTED: Revise FY 2021 of the FY 2021-2024 TIP to add a project

TITLE: IL 111

LIMITS: Over UP RR (2 miles north of I-270) and Poag Rd/NW RR (1.2

miles north of I-270)

DESCRIPTION: Bridge and joint repair, deck overlay

COUNTY: Madison

FUNDING

SOURCE: Surface Transportation Block Grant Program (STBG)

_	Federal	Match	Total
PE	\$0	\$0	\$0
ROW	\$0	\$0	\$0
Implementation	\$1,840,000	\$460,000	\$2,300,000
Total	\$1,840,000	\$460,000	\$2,300,000

AIR QUALITY

CONFORMITY: Exempt – Widening narrow pavements or reconstructing

bridges (no additional travel lanes) (§ 93.126)

STAFF

Amendment # 0121-030 TIP # 7146H-21 Sponsor # C-98-057-20

PROJECT

SPONSOR: IDOT

ACTION

REQUESTED: Revise FY 2021 of the FY 2021-2024 TIP to add a project

TITLE: IL 111

LIMITS: Over NW/CNG RR and bike trail (0.2 miles north of IL 162)

DESCRIPTION: Bridge and joint repair, deck overlay

COUNTY: Madison

FUNDING

SOURCE: Surface Transportation Block Grant Program (STBG)

_	Federal	Match	Total
PE	\$0	\$0	\$0
ROW	\$0	\$0	\$0
Implementation	\$1,200,000	\$300,000	\$1,500,000
Total	\$1,200,000	\$300,000	\$1,500,000

AIR QUALITY

CONFORMITY: Exempt – Widening narrow pavements or reconstructing

bridges (no additional travel lanes) (§ 93.126)

STAFF

Amendment # 0121-031 TIP # 5509-12 Sponsor # not available

PROJECT

SPONSOR: Monroe County

ACTION

REQUESTED: Revise FY 2021 of the FY 2021-2024 TIP to add a project

TITLE: HH Road

LIMITS: West Waterloo City Limits to 0.3 miles west

DESCRIPTION: Reconstruction, realign road, shoulders

COUNTY: Monroe

FUNDING

SOURCE: High Risk Rural Road Program (HRRP)

	Federal	Match	Total
PE	\$0	\$0	\$0
ROW	\$0	\$0	\$0
Implementation	\$573,300	\$63,700	\$637,000
Total	\$573,300	\$63,700	\$637,000

AIR QUALITY

CONFORMITY: Exempt – Projects that correct, improve, or eliminate a

hazardous location or feature (§ 93.126)

STAFF

Amendment # 0121-033 TIP # 5309-11 Sponsor # 612339

PROJECT

SPONSOR: MoDOT

ACTION

REQUESTED: Revise FY 2021 of the FY 2021-2024 TIP to add a project

TITLE: I-170

LIMITS: North of Clayton Rd

DESCRIPTION: Construct driveway to restore utility access cut-off by sound wall

construction

COUNTY: St. Louis

FUNDING

SOURCE: Surface Transportation Block Grant Program (STBG)

	Federal	Match	Total
PE	\$5,600	\$1,400	\$7,000
ROW	\$0	\$0	\$0
Implementation	\$71,200	\$17,800	\$89,000
Total	\$76,800	\$19,200	\$96,000

AIR QUALITY

CONFORMITY: Not Regionally Significant

STAFF

Amendment # 0121-034 TIP # 6806EE-21 Sponsor # 6I3337Z

PROJECT

SPONSOR: MoDOT

ACTION

REQUESTED: Revise FY 2021, FY 2022, and FY 2023 of the FY 2021-2024

TIP to add a project

TITLE: I-70

LIMITS: Cave Springs to Fairgrounds

DESCRIPTION: Payment to St. Charles County for corridor improvements and

bridge rehabilitation

COUNTY: St. Charles

FUNDING

SOURCE: State

	Federal	Match	Total
PE	\$0	\$0	\$0
ROW	\$0	\$0	\$0
Implementation	\$0	\$7,500,000	\$7,500,000
Total	\$0	\$7,500,000	\$7,500,000

AIR QUALITY

CONFORMITY: Not Regionally Significant

STAFF

Amendment # 0121-035 TIP # 6992S-21 Sponsor # 6P3496B

PROJECT

SPONSOR: MoDOT

ACTION

REQUESTED: Revise FY 2021, FY 2022, and FY 2023 of the FY 2021-2024

TIP to add a project

TITLE: Safety Improvements

LIMITS: At various locations in St. Louis County

DESCRIPTION: Potential design/build safety project

COUNTY: St. Louis

FUNDING

SOURCE: Highway Safety Improvement Program (HSIP)

_	Federal	Match*	Total
PE	\$306,019	\$173,981	\$480,000
ROW	\$0	\$0	\$0
Implementation	\$2,451,981	\$1,394,019	\$3,846,000
Total	\$2,758,000	\$1,568,000	\$4,326,000

^{*}St. Louis County contributing local match

AIR QUALITY

CONFORMITY: Exempt – Highway Safety Improvement Program

implementation (§ 93.126)

STAFF

Amendment # 0121-036 TIP # 6992T-21 Sponsor # 6P3596

PROJECT

SPONSOR: MoDOT

ACTION

REQUESTED: Revise FY 2021 of the FY 2021-2024

TIP to add a project

TITLE: MO 21

LIMITS: at MO 110/Liberty School Rd

DESCRIPTION: New traffic signal

COUNTY: Jefferson

FUNDING

SOURCE: Highway Safety Improvement Program (HSIP)

	Federal	Match	Total
PE	\$50,400	\$5,600	\$56,000
ROW	\$0	\$0	\$0
Implementation	\$297,000	\$33,000	\$330,000
Total	\$347,400	\$38,600	\$386,000

AIR QUALITY

CONFORMITY: Exempt – Highway Safety Improvement Program

implementation (§ 93.126)

STAFF



Creating Solutions Across Jurisdictional Boundaries

Chair
Steve Ehlmann
County Executive
St. Charles County
Vice Chair

Kurt Prenzler Chairman Madison County Board

2nd Vice Chair Lyda Krewson Mayor, City of St. Louis

Executive Committee
Tim Brinker

Presiding Commissioner Franklin County

Vicki Koerber County Board Chairman Monroe County

Dennis Gannon County Executive, Jefferson County Mark A. Kern Chairman, St. Clair County Board Dr. Sam Page County Executive, St. Louis County

Members

Honorable Rita Heard Days Councilwoman, 1st Council District St. Louis County Robert Eastern III Mayor, City of East St. Louis

Mark Kupsky President, Southwestern Illinois Council of Mayors Cheryl Maguire Vice President, Southwestern Illinois Council of Mayors

Council of Mayors Robert Marquart Alderman, City of Union Franklin County Roy Mosley St. Clair County Lewis Reed President, Board of Aldermen

City of St. Louis
Herbert Simmons
President, Southwestern Illinois
Metropolitan & Regional
Planning Commission
Ruth Springer

Municipal League of Metro St. Louis

Donald R. Summers, Jr.
St. Louis County

Michael Walters

Madison County

John White

St. Charles County

Regional Citizens
Barbara Geisman
C. William Grogan
John A. Laker
Ron Williams

Non-voting Members
Holly Bieneman
Illinois Department of Transportation
Vacant
Illinois Department of Commerce

and Economic Opportunity
Patrick McKenna
Missouri Department of Transportation
Taulby Roach
Bi-State Development
Aaron Willard
Missouri Office of Administration
Executive Director
James M. Wild

Memo to: Board of Directors

From: Staff

Subject: Mid-year Air Quality Conformity Determination and Documentation for

the FY 2021-2024 Transportation Improvement Program and related amendments to the Metropolitan Transportation Plan, *Connected2045*

Date: January 13, 2021

Air Quality Conformity Determination and Documentation

Proposed amendments to the FY 2021-2024 Transportation Improvement Program (TIP) and related amendments to the long-range transportation plan, (*Connected2045*) require a new air quality conformity determination. These amendments include 72 projects from the Illinois Department of Transportation (IDOT), one project from St. Clair County Transit District, and two projects that were recently awarded Better Utilizing Investments to Leverage Development (BUILD) Transportation Discretionary Grant funding.

The air quality conformity process is intended to ensure that the programs and activities proposed in *Connected2045* and TIP conform to State Implementation Plans (statewide air quality plans), which set out benchmarks against which progress is measured in meeting National Ambient Air Quality Standards for cleaner and heathier air. Under the regulations, the Council is the agency responsible for conducting the conformity determination.

Projects that receive the most scrutiny during the conformity process are referred to as regionally significant. Examples of regionally significant projects include new roads, new fixed-rail transit, new interchanges, or adding lanes to existing roads (i.e. projects that add capacity to the transportation system). If a TIP amendment includes a project that adds capacity to the system, the Council is required to make a new conformity determination. If a capacity-adding project is not included in the conformity analysis, it cannot be added to the TIP. This proposed amendment contains eight regionally significant projects.

In March 2013, the Board of Directors approved a semi-annual conformity determination schedule for the TIP that limited determinations to no more than two times a year. The conformity analysis is completed during the annual TIP update,

Gateway Tower One Memorial Drive, Suite 1600 St. Louis. MO 63102-2451

314-421-4220 618-274-2750 Fax 314-231-6120

webmaster@ewgateway.org www.ewgateway.org

which was completed in August 2020 and also during a mid-year update, which takes place in January.

The Air Quality Conformity Determination is available for download on the Council's website: http://www2.ewgateway.org/download/FY2021-2024-MidYear/Mid-Year-FY2021-2024-AQCD-Presented-for-Approval.pdf

FY 2021-2024 Transportation Improvement Program Proposed Amendment

The following section details the proposed amendments to the TIP that are being presented for approval. The description, project limits, and costs for these projects are summarized in the attachments to this memo.

IDOT Program Summary

Because the Governor released the IDOT program on July 21, 2020, only IDOT projects with lettings scheduled through March 2021 were included in the FY 2021-2024 TIP that was approved in August 2020. The IDOT program released in July contains 72 projects at a total cost of \$966.4 million. Included are 16 new projects and 56 reprogrammed projects from the FY 2020-2023 TIP. The proposed IDOT projects are summarized in **Attachment A**.

A summary of major IDOT projects with a cost of greater than \$30 million is follows:

		Total Cost FY	Year
		2021-2024	Construction
TIP#	Title-Limits-Description	(in millions)	Programmed
6446-15	I-270 – Over Mississippi River – new	\$233.1	2023
	Interstate bridge		
6886B-23	I-55/64 – Mississippi River to Tri-level	\$59	2023
	(I-64) interchange – reconstruction,		
	bridge rehabilitation		
6987A-23	I-255 - 0.2 miles north of IL 157 to IL	\$43	2022
	15 – resurfacing, bridge repair, bridge		
	deck overlay		
7100I-24	I-55/70 - 0.5 miles west of IL 203 to	\$41.5	2023
	Fairmont Ave – resurfacing, bridge &		
	ramp repair		
6448-15	Lebanon Bypass – IL 4 to US 50 (east	\$39	2023
	of Lebanon) – preliminary engineering,		
	land acquisition, new road		

		Total Cost FY	Year
		2021-2024	Construction
TIP#	Title-Limits-Description	(in millions)	Programmed
6109A-21	I-64 – west of Green Mount Rd to 1.1	\$34	2022
	miles west of IL 158 – preliminary		
	engineering, additional lanes		
6803-17	I-64 at IL 111 – bridge replacement,	\$32.5	2021
	diamond interchange		
7100J-24	I-255 – IL 3 at Dupo to 0.2 miles north	\$31.5	2023
	of IL 157 – resurfacing, bridge & ramp		
	repair		

IDOT's program also includes three scoping/engineering-only projects. No construction funds have been committed for these projects in the four years of the TIP. These three projects are summarized in **Attachment B**.

St. Clair County Transit District

St. Clair County Transit District received \$96 million in state funding from the Rebuild Illinois Capital Program for the construction of a MetroLink Extension from Scott Air Force Base to Mid-America Airport. There are also some road improvement work near the airport included in the scope of work. This project is summarized in **Attachment** C.

BUILD Project Awards

In September, the City of St. Louis and America's Central Port were awarded BUILD funding through the US Department of Transportation. BUILD funds are available for projects to use for road, rail, transit, and port improvements. The projects were selected through a national solicitation. These two projects represent an additional \$29 million in federal funding to the St. Louis Region.

The City of St. Louis received funding for road and pedestrian improvements along Jefferson Avenue/Parnell Street and 20th St. These improvements are in conjunction with the NGA West facility that is currently under construction.

America's Central Port submitted an application on behalf of the St. Louis Port Authority and Southwest Regional Port District for port improvements at four locations along the Mississippi River. The improvements are located in Granite City, East. St. Louis, and St. Louis and include new railroad track, road improvements, flood mitigation, and upgrades to freight loading and unloading.

Summaries of these projects are included in **Attachment D**.

Public Participation

Public comment on the TIP amendment and Air Quality Conformity Determination began on December 10, 2020 and concludes on January 19, 2021. Information regarding the TIP amendment and Air Quality Conformity Determination have been posted to the Council's website.

Staff Recommendation: Staff recommends approval of the mid-year Air Quality Conformity Determination and Documentation for the FY 2021-2024 Transportation Improvement Program and related amendments to the Metropolitan Transportation Plan, *Connected2045*, and amendments to the FY 2021-2024 Transportation Improvement Program.

Attachment A – IDOT Projects

ID	ORGANIZATION NAME/PROJECT TITLE/DESC	FUNDING CAT	IMPR	OVEMENTS		2021-2024 TOTAL	2021	2022	2023	2024
7100V-24	DOT	NHPP	Bridge Deck R	enair	PE	\$0	\$0	\$0	\$0	\$0
/100 V 24	I-270	MIII	Bridge Deck R	Сран	ROW	\$0	\$0	\$0	\$0 \$0	\$0 \$0
	CHAIN OF ROCKS CANAL				IMPL	\$200,000	\$0	\$0	\$0	\$200,000
	BRIDGE DECK SEALING									
	LENGTH (mi): 0.1		Federal:	\$180,000	TOTAL	\$200,000	\$0	\$0	\$0	\$200,000
	AIR QUALITY STAT: Exempt - 93.126		State:	\$20,000						
	PROJ PURPOSE: Preservation		Local:	\$0	ESTIMA	TED TOTAL PROJ	ECT COST: \$20	0,000		
6672B-23	IDOT	NHPP	Widening 4 to	6 Lanes	PE	\$0	\$0	\$0	\$0	\$0
	I-270		8		ROW	\$0	\$0	\$0	\$0	\$0
	MISSISSIPPI RIVER TO CHAIN OF ROCKS CANAL BRIDG ADDITIONAL LANES	ìЕ			IMPL	\$20,000,000	\$0	\$0	\$20,000,000	\$0
	LENGTH (mi): 1.35		Federal:	\$16,000,000	TOTAL	\$20,000,000	\$0	\$0	\$20,000,000	\$0
	AIR QUALITY STAT: Regionally Significant		State:	\$4,000,000	EGED (A)	TED TOTAL PROV	EGT GOGT 40	000 000		
	PROJ PURPOSE: Congestion		Local:	\$0	ESTIMA	TED TOTAL PROJ	ECT COST: \$20	,000,000		
6987J-22	IDOT - C-98-033-20	NHPP	Land Acquisiti	on	PE	\$0	\$0	\$0	\$0	\$0
	I-55/I-70/US 40		Utility Adjustn	nent	ROW	\$500,000	\$0	\$500,000	\$0	\$0
	PLEASANT RIDGE ROAD LAND ACO, UTILITY ADJUSTMENT, REPLACE BRIDGE		Replace Bridge	e(s)	IMPL	\$4,800,000	\$0	\$0	\$500,000	\$4,300,000
	LENGTH (mi): 0.1		Federal:	\$3,870,000	TOTAL	\$5,300,000	\$0	\$500,000	\$500,000	\$4,300,000
	AIR QUALITY STAT: Exempt - 93.126		State:	\$1,430,000				,	ŕ	
	PROJ PURPOSE: Preservation		Local:	\$0	ESTIMA	TED TOTAL PROJ	ECT COST: \$5,3	300,000		
6987G-21	IDOT - C-98-036-20	STBG	Preliminary En	gineering	PE	\$0	\$0	\$0	\$0	\$0
0,0,0 21	IL 111	2120	Utility Adjustn		ROW	\$2,000,000	\$0	\$2,000,000	\$0	\$0
	AT CHAIN OF ROCKS RD		Intersection Im	provement	IMPL	\$12,000,000	\$0	\$0	\$1,000,000	\$11,000,000
	PE (PHASE II), LAND ACQUSITION; UTILITY ADJUSTME	NT								
	LENGTH (mi): 0.1		Federal:	\$10,400,000	TOTAL	\$14,000,000	\$0	\$2,000,000	\$1,000,000	\$11,000,000
	AIR QUALITY STAT: Exempt - 93.127 PROJ PURPOSE: Preservation		State: Local:	\$3,600,000 \$0	ECTIMA	TED TOTAL PROJ	ECT COST. \$16	000 000		
	PROJ PURPOSE: Preservation		Local:	\$0	ESTIMA	TED TOTAL PROJ	ECT COST: \$10	,000,000		
6987K-22	2 IDOT - C-98-037-20	STBG	Land Acquisiti		PE	\$1,000,000	\$0	\$0	\$0	\$1,000,000
	IL 111		Utility Adjustn	nent	ROW	\$1,000,000	\$0	\$1,000,000	\$0	\$0
	POAG RD TO DENHAM DR	NE.	Resurfacing		IMPL	\$11,000,000	\$0	\$0	\$1,000,000	\$10,000,000
	LAND ACQUISITION; UTILITY ADJUSTMENT, RESURFACE LENGTH (mi): 0.88	E	Federal:	\$8,800,000	TOTAL	\$13,000,000	\$0	\$1,000,000	\$1,000,000	\$11,000,000
	AIR QUALITY STAT: Exempt - 93.126		State:	\$4,200,000	TOTAL	\$15,000,000	ΨΟ	Ψ1,000,000	Ψ1,000,000	ψ11,000,000
	PROJ PURPOSE: Preservation		Local:	\$0	ECTIMA	TED TOTAL PROJ	ECT COST: \$13	000 000		

ATTACHMENT A - IDOT PROJECTS

ID	ORGANIZATION NAME/PROJECT TITLE/DESC	FUNDING CAT	IMPRO	VEMENTS		2021-2024 TOTAL	2021	2022	2023	2024
7100O-24	IDOT - C-98-002-15	STBG	Land Acquisition		PE	\$0	\$0	\$0	\$0	\$0
	IL 111 (SOUTHBOUND) CAHOKIA CANAL N OF I-55 INTCHG LAND ACO;UTIL ADJ;BRIDGE REPLACEMENT		Utility Adjustmen Replace Bridge(s		ROW IMPL	\$50,000 \$5,250,000	\$0 \$0	\$0 \$0	\$0 \$0	\$50,000 \$5,250,000
	LENGTH (mi): 0.1 AIR QUALITY STAT: Exempt - 93.126		Federal: State:	\$4,160,000 \$1,140,000	TOTAL	\$5,300,000	\$0	\$0	\$0	\$5,300,000
	PROJ PURPOSE: Preservation		Local:	\$0	ESTIMA	TED TOTAL PROJ	ECT COST: \$5,3	300,000		
6987S-23	IDOT - C-98-023-20	STBG	Resurfacing		PE	\$0	\$0	\$0	\$0	\$0
	IL 111/IL 111A				ROW	\$0	\$0	\$0	\$0	\$0
	0.1 MI S OF PONTOON RD TO ST CLAIR CO LINE RESURFACING; ADA IMPROVEMENTS				IMPL	\$9,500,000	\$0	\$0	\$9,500,000	\$0
	LENGTH (mi): 5.54 AIR QUALITY STAT: Exempt - 93.126		Federal: State:	\$7,600,000 \$1,900,000	TOTAL	\$9,500,000	\$0	\$0	\$9,500,000	\$0
	PROJ PURPOSE: Preservation		Local:	\$0	ESTIMA	TED TOTAL PROJ	ECT COST: \$9,5	500,000		
7100F-22	IDOT	NHPP	Resurfacing		PE	\$0	\$0	\$0	\$0	\$0
	IL 140		Pedestrian Facilit	y	ROW	\$0	\$0	\$0	\$0	\$0
	MONUMENT AVE TO TERRA DR IN ALTON RESURFACING, ADA IMPROVEMENTS				IMPL	\$800,000	\$0	\$800,000	\$0	\$0
	LENGTH (mi): 0.59 AIR QUALITY STAT: Exempt - 93.126		Federal: State:	\$640,000 \$160,000	TOTAL	\$800,000	\$0	\$800,000	\$0	\$0
	PROJ PURPOSE: Preservation		Local:	\$100,000	ESTIMA	TED TOTAL PROJ	ECT COST: \$800	0,000		
6987T-23	IDOT - C-98-084-19	STBG	Land Acquisition		PE	\$0	\$0	\$0	\$0	\$0
	IL 143		Utility Adjustmer	nt	ROW	\$50,000	\$0	\$0	\$50,000	\$0
	SILVER CREEK E TRIB 0.1 MI W OF MARINE LAND ACQUISITION; UTILITY ADJUSTMENT; BRIDGE	E REPLACEMEN'	Replace Bridge(s)	IMPL	\$1,450,000	\$0	\$0	\$1,450,000	\$0
	LENGTH (mi): 0.1	S TEST EST TOESTIEST	Federal:	\$1,120,000	TOTAL	\$1,500,000	\$0	\$0	\$1,500,000	\$0
	AIR QUALITY STAT: Exempt - 93.126 PROJ PURPOSE: Preservation		State: Local:	\$380,000 \$0	ESTIMA	TED TOTAL PROJ	ECT COST: \$1,5	500,000		
7100G-22	I IDOT	STATE	Land Acquisition		PE	\$0	\$0	\$0	\$0	\$0
. 1000 22	IL 157	211112			ROW	\$500,000	\$0	\$500,000	\$0	\$0
	AT ST LOUIS ST LAND ACQUISITION				IMPL	\$0	\$0	\$0	\$0	\$0
	LENGTH (mi): 0.01		Federal:	\$0	TOTAL	\$500,000	\$0	\$500,000	\$0	\$0
	AIR QUALITY STAT: Exempt - 93.127 PROJ PURPOSE: Preservation		State: Local:	\$500,000 \$0	ESTIMA	TED TOTAL PROJ	ECT COST: \$500	0.000		

ID	ORGANIZATION NAME/PROJECT TITLE/DESC	FUNDING CAT	IMPR(OVEMENTS		2021-2024 TOTAL	2021	2022	2023	2024
6987V-23	3 IDOT - C-98-024-20	NHPP	Resurfacing		PE	\$0	\$0	\$0	\$0	\$0
	IL 157		8		ROW	\$0	\$0	\$0	\$0	\$0
	ST LOUIS ST TO S UNIVERSITY DR RESURFACING				IMPL	\$9,000,000	\$0	\$0	\$9,000,000	\$0
	LENGTH (mi): 4.61		Federal:	\$7,200,000	TOTAL	\$9,000,000	\$0	\$0	\$9,000,000	\$0
	AIR QUALITY STAT: Exempt - 93.126 PROJ PURPOSE: Preservation		State: Local:	\$1,800,000 \$0	ESTIMA	TED TOTAL PRO	DJECT COST: \$9,	000,000		
7100Q-24	4 IDOT	STATE	Land Acquisition	າກ	PE	\$0	\$0	\$0	\$0	\$0
/100Q Z	IL 159	SITTLE	Eana / requisition	,11	ROW	\$1,000,000	\$0	\$0	\$0	\$1,000,000
	AT BELTLINE RD IN COLLINSVILLE LAND ACQUISITION				IMPL	\$0	\$0	\$0	\$0	\$0
	LENGTH (mi): 0.21		Federal:	\$0	TOTAL	\$1,000,000	\$0	\$0	\$0	\$1,000,000
	AIR QUALITY STAT: Exempt - 93.127 PROJ PURPOSE: Preservation		State: Local:	State: \$1,000,000 Local: \$0		TED TOTAL PRO	DJECT COST: \$5,	000,000		
6987N-22	2 IDOT	NHPP	Resurfacing		PE	\$0	\$0	\$0	\$0	\$0
	IL 159		C		ROW	\$0	\$0	\$0	\$0	\$0
	0.1 MI N OF CENTER GROVE RD IN EDWARDSVILLE	TO KINLOCK AV	E IN COLLINSV	ILLE						
	DECLIDEA CINC A DA IMPROVEMENTO				IMPL	\$10,500,000	\$0	\$10,500,000	\$0	\$0
	RESURFACING, ADA IMPROVEMENTS LENGTH (mi): 6.82		Federal:	\$8,400,000	TOTAI	\$10,500,000	\$0	\$10,500,000	\$0	\$0
	AIR QUALITY STAT: Exempt - 93.126		State:	\$2,100,000	TOTAL	\$10,500,000	\$0	\$10,500,000	\$0	30
	PROJ PURPOSE: Preservation		Local:	\$0	ESTIMA	TED TOTAL PRO	DJECT COST: \$10),500,000		
5327-12	IDOT - C-98-283-18	NHPP	Intersection Im	provement	PE	\$1,000,000	\$0	\$0	\$0	\$1,000,000
002, 12	IL 162	1,111	Land Acquisition		ROW	\$3,350,000	\$0	\$3,000,000	\$0	\$350,000
	RELOCATE FROM IL 157 (N JCT) TO IL 157 (S JCT)		•		IMPL	\$17,250,000	\$0	\$3,000,000	\$0	\$14,250,000
	LENGTH (mi): 0.8		Federal:	\$14,400,000	TOTAL	\$21,600,000	\$0	\$6,000,000	\$0	\$15,600,000
	AIR QUALITY STAT: Exempt - 93.126 PROJ PURPOSE: Safety		State: Local:	\$7,200,000 \$0	ESTIMA	TED TOTAL PRO	DJECT COST: \$23	3,600,000		
60881 20) IDOT - C-98-055-20	NHPP	Bridge(s)		PE	\$0	\$0	\$0	\$0	\$0
0900L-20	IL 255	111111	Diage(s)		ROW	\$0 \$0	\$0 \$0	\$0 \$0	\$0 \$0	\$0 \$0
	OVER CAHOKIA DIVERSION CANAL BRIDGE REPAIR AND RESURFACING				IMPL	\$2,400,000	\$2,400,000	\$0	\$0	\$0
	LENGTH (mi): 0.1		Federal:	\$1,920,000	TOTAL	\$2,400,000	\$2,400,000	\$0	\$0	\$0
	AIR QUALITY STAT: Exempt - 93.126 PROJ PURPOSE: Preservation		State: Local:	\$480,000 \$0	ECTIMAA'	TED TOTAL DDC	DJECT COST: \$2,	400 000		
	1 ROJ 1 ORI OSE. 1 reservation		Lucai.	Φυ	ESTIMA	ILD IOIAL FRO	JLC1 CO31. \$2,	T00,000		

ID	ORGANIZATION NAME/PROJECT TITLE/DESC	FUNDING CAT IMPROVEMENTS		OVEMENTS		2021-2024 TOTAL	2021	2022	2023	2024
7100K-24	4 IDOT IL 3 NEW POAG RD TO INDUSTRIAL DR LAND ACQUISITION	NHPP	Land Acquisition	n	PE ROW IMPL	\$0 \$3,000,000 \$0	\$0 \$0 \$0	\$0 \$0 \$0	\$0 \$0 \$0	\$0 \$3,000,000 \$0
	LENGTH (mi): 4.5 AIR QUALITY STAT: Exempt - 93.126 PROJ PURPOSE: Preservation		Federal: State: Local:	\$2,400,000 \$600,000 \$0	TOTAL ESTIMA	\$3,000,000 FED TOTAL PRO	\$0 DJECT COST: \$45	\$0 5,000,000	\$0	\$3,000,000
6526-15	IDOT - C-98-290-18 IL 3 AT DELMAR AVE & PIERCE LN UTILITY ADJ; INTERSECTION RECONSTRUCTION	STBG	Intersection Imp Land Acquisition Utility Adjustment	n	PE ROW IMPL	\$0 \$1,500,000 \$9,500,000	\$0 \$0 \$0	\$0 \$1,500,000 \$1,500,000	\$0 \$0 \$8,000,000	\$0 \$0 \$0
	LENGTH (mi): 0.1 AIR QUALITY STAT: Exempt - 93.127 PROJ PURPOSE: Safety		Federal: State: Local:	\$7,600,000 \$3,400,000 \$0		\$11,000,000 ГЕD TOTAL PRO	\$0 DJECT COST: \$12	\$3,000,000 2,000,000	\$8,000,000	\$0
7100T-21	IDOT - P-98-001-25 IL 3 RR YARD AT ARMY DEPOT IN GRANITE CITY PE (PHASE I AND II);RR FLAGGER	NHPP	Preliminary Eng Land Acquisition Utility Adjustment	n	PE ROW IMPL	\$3,000,000 \$500,000 \$600,000	\$1,000,000 \$0 \$100,000	\$2,000,000 \$0 \$0	\$0 \$500,000 \$500,000	\$0 \$0 \$0
	LENGTH (mi): 0.1 AIR QUALITY STAT: Exempt - 93.126 PROJ PURPOSE: Preservation		Federal: State: Local:	\$2,400,000 \$1,700,000 \$0	TOTAL ESTIMA	\$4,100,000 FED TOTAL PRO	\$1,100,000 DJECT COST: \$4,	\$2,000,000 100,000	\$1,000,000	\$0
6987D-2	1 IDOT - C-98-095-20 IL 3 AT 20TH ST IN GRANITE CITY LAND ACO;UTILITY ADJUSTMENT:RECONSTRUCTION	NHPP	Intersection Rec Land Acquisition Utility Adjustment	n	PE ROW IMPL	\$500,000 \$500,000 \$6,500,000	\$0 \$500,000 \$1,000,000	\$500,000 \$0 \$5,500,000	\$0 \$0 \$0	\$0 \$0 \$0
	LENGTH (mi): 0.3 AIR QUALITY STAT: Exempt - 93.127 PROJ PURPOSE: Preservation		Federal: State: Local:	\$4,800,000 \$2,700,000 \$0	TOTAL ESTIMA	\$7,500,000 FED TOTAL PRO	\$1,500,000 DJECT COST: \$7,	\$6,000,000 500,000	\$0	\$0
7100H-23	3 IDOT IL 4 0.3 MI S OF I-55 TO 0.3 MI S OF IL 140 LAND ACQ; UTIL ADJ; RESURFACING;NEW SHOULDERS	NHPP	Resurfacing 2 L Utility Adjustme Roadway Should	ent	PE ROW IMPL	\$0 \$500,000 \$9,500,000	\$0 \$0 \$0	\$0 \$0 \$0	\$0 \$500,000 \$0	\$0 \$0 \$9,500,000
	LENGTH (mi): 2.94 AIR QUALITY STAT: Exempt - 93.126 PROJ PURPOSE: Preservation		Federal: State: Local:	\$7,200,000 \$2,800,000 \$0		\$10,000,000 FED TOTAL PRO	\$0 DJECT COST: \$10	\$0,000,000	\$500,000	\$9,500,000

ID	ORGANIZATION NAME/PROJECT TITLE/DESC	FUNDING CAT	IMPRO	OVEMENTS		2021-2024 TOTAL	2021	2022	2023	2024
5161-13	IDOT - C-98-292-18 N SIU ENT RD (NB/SB) N&W RR 1.3 MI S OF IL 143 BRIDGE SUPERSTRUCTURE REPLACEMENT	STBG	Rehabilitate Bri	idge(s)	PE ROW IMPL	\$0 \$0 \$3,250,000	\$0 \$0 \$250,000	\$0 \$0 \$0	\$0 \$0 \$3,000,000	\$0 \$0 \$0
	LENGTH (mi): 0 AIR QUALITY STAT: Exempt - 93.126 PROJ PURPOSE: Preservation		Federal: State: Local:	\$2,400,000 \$850,000 \$0	TOTAL ESTIMAT	\$3,250,000 ΓED TOTAL PRO	\$250,000 JECT COST: \$3,25	\$0 50,000	\$3,000,000	\$0
6986W-2	23 IDOT - C-98-232-18 NEW DOUGLAS RD E TRIB TO SILVER CREEK 2 MI E OF I-55 BRIDGE REPLACEMENT, LAND ACQ., UTILITY ADJ.	STBG	Replace Bridge	(s)	PE ROW IMPL	\$0 \$50,000 \$2,050,000	\$0 \$0 \$0	\$0 \$0 \$0	\$0 \$50,000 \$2,050,000	\$0 \$0 \$0
	LENGTH (mi): 0.1 AIR QUALITY STAT: Exempt - 93.126 PROJ PURPOSE: Preservation		Federal: State: Local:	\$1,600,000 \$500,000 \$0	TOTAL ESTIMAT	\$2,100,000 ΓED TOTAL PRO	\$0 JECT COST: \$2,10	\$0 00,000	\$2,100,000	\$0
6987U-2	3 IDOT - C-98-020-20 US 40 IL 4 TO WALNUT ST IN HIGHLAND	NHPP	Resurfacing		PE ROW IMPL	\$0 \$0 \$4,600,000	\$0 \$0 \$0	\$0 \$0 \$0	\$0 \$0 \$4,600,000	\$0 \$0 \$0
	RESURFACING LENGTH (mi): 6.87 AIR QUALITY STAT: Exempt - 93.126 PROJ PURPOSE: Preservation		Federal: State: Local:	\$3,680,000 \$920,000 \$0	TOTAL ESTIMAT	\$4,600,000 FED TOTAL PRO	\$0 JECT COST: \$4,60	\$0 00,000	\$4,600,000	\$0

COUNTY: MONROE

ID	ORGANIZATION NAME/PROJECT TITLE/DESC	FUNDING CAT		OVEMENTS		2021-2024 TOTAL	2021	2022	2023	2024
6987R-2	3 IDOT - C-98-021-20 IL 3 I-255 TO GILMORE LAKE RD RESURFACING	NHPP	Resurfacing		PE ROW IMPL	\$0 \$0 \$8,500,000	\$0 \$0 \$0	\$0 \$0 \$0	\$0 \$0 \$8,500,000	\$0 \$0 \$0
	LENGTH (mi): 5.72 AIR QUALITY STAT: Exempt - 93.126 PROJ PURPOSE: Preservation		Federal: State: Local:	\$6,800,000 \$1,700,000 \$0	TOTAL ESTIMAT	\$8,500,000 FED TOTAL PROJ	\$0 ECT COST: \$8,50	\$0	\$8,500,000	\$0

COUNTY: MULTI-COUNTY-I

ID	ORGANIZATION NAME/PROJECT TITLE/DESC	FUNDING CAT		OVEMENTS		2021-2024 TOTAL	2021	2022	2023	2024
7100I-24	4 IDOT - C-98-286-18 I-55/I-70/US 40 0.5 MI W OF IL 203 TO FAIRMONT AVE	NHPP	Resurfacing Bridge Deck R	epair	PE ROW IMPL	\$0 \$0 \$41,500,000	\$0 \$0 \$0	\$0 \$0 \$0	\$0 \$0 \$0	\$0 \$0 \$41,500,000
	RESUFACING;RAMP REPAIR;BRIDGE REPAIR LENGTH (mi): 5.65 AIR QUALITY STAT: Exempt - 93.126 PROJ PURPOSE: Preservation		Federal: State: Local:	\$37,350,000 \$4,150,000 \$0	TOTAL ESTIMA	\$41,500,000 TED TOTAL PROJ	\$0 ECT COST: \$41,5	\$0 000,000	\$0	\$41,500,000

ATTACHMENT A - IDOT PROJECTS

COUNTY: MULTI-STATE

ID	ORGANIZATION NAME/PROJECT TITLE/DESC	FUNDING CAT	IMPF	ROVEMENTS		2021-2024 TOTAL	2021	2022	2023	2024
6936LL-2	22									
	IDOT	NHPP	Bridge(s)		PE	\$0	\$0	\$0	\$0	\$0
	I-255/US 50 JEFFERSON BARRACKS BRIDGE (OVER MISSISSIPPI RI	(/ED)			ROW IMPL	\$0 \$17,500,000	\$0 \$0	\$0 \$17,500,000	\$0 \$0	\$0 \$0
	PAYMENT TO MODOT	VEK)			IMIFL	\$17,300,000	\$0	\$17,500,000	\$0	3 0
	LENGTH (mi): 0.1		Federal:	\$15,750,000	TOTAL	\$17,500,000	\$0	\$17,500,000	\$0	\$0
	AIR QUALITY STAT: Not Regionally Significant		State:	\$1,750,000	ECED (A	TED TOTAL DDG	TECT COCT - 01			
	PROJ PURPOSE: Preservation		Local:	\$0	ESTIMA	TED TOTAL PRO	JECT COST: \$17	7,500,000 		
6804F-21	IDOT - C-98-114-20	NHPP	Bridge Deck F	Lepair	PE	\$0	\$0	\$0	\$0	\$0
	I-255/US 50			•	ROW	\$0	\$0	\$0	\$0	\$0
	JEFFERSON BARRACKS BRIDGE (OVER MISSISSIPPI RI	VER)			IMPL	\$50,000	\$50,000	\$0	\$0	\$0
	BRIDGE DECK SEALING - PAYMENT TO MODOT LENGTH (mi): 0.1		Federal:	\$45,000	TOTAL	\$50.000	\$50,000	\$0	\$0	\$0
	AIR QUALITY STAT: Not Regionally Significant		State:	\$5,000	101112	\$20,000	\$20,000	Ψ0	40	
	PROJ PURPOSE: Preservation		Local:	\$0	ESTIMA	TED TOTAL PRO	JECT COST: \$50	0,000		
6446-15	IDOT - C-98-284-18	NHPP	Preliminary E	ngineering	PE	\$4,300,000	\$500,000	\$0	\$2,300,000	\$1,500,000
	I-270		Bridge(s)	-8	ROW	\$1,300,000	\$0	\$1,300,000	\$0	\$0
	OVER MISSISSIPPI RIVER				IMPL	\$227,500,000	\$0	\$500,000	\$227,000,000	\$0
	NEW INTERSTATE BRIDGE LENGTH (mi): 1.2		Federal:	\$186,080,000	TOTAI	\$233,100,000	\$500,000	\$1,800,000	\$229,300,000	\$1,500,000
	AIR QUALITY STAT: Regionally Significant		State:	\$47,020,000	TOTAL	\$233,100,000	\$300,000	\$1,800,000	\$229,300,000	\$1,500,000
	PROJ PURPOSE: Congestion		Local:	\$0	ESTIMA	TED TOTAL PRO	JECT COST: \$23	36,100,000		
6679-20	IDOT - C-30-001-021	NHPP	Bridge Deck F	lenair.	PE	\$0	\$0	\$0	\$0	\$0
00// 20	I-70	11111	Briage Been 1	- Pun	ROW	\$0	\$0	\$0	\$0	\$0
	OVER MISSISSIPPI				IMPL	\$976,000	\$976,000	\$0	\$0	\$0
	BRIDGE DECK SEALING - PAYMENT TO MODOT LENGTH (mi): 0.9		F. 41.	6970.000	TOTAL	¢077 000	\$076,000	60	\$0	60
	LENGTH (mi): 0.9 AIR QUALITY STAT: Exempt - 93.126		Federal: State:	\$879,000 \$97,000	IOIAL	\$976,000	\$976,000	\$0	\$0	\$0
	PROJ PURPOSE: Preservation		Local:	\$0	ESTIMA	TED TOTAL PRO	JECT COST: \$97	76,000		
5672A-23	RIDOT	NHPP	Bridge Deck R	lanair	PE	\$0	\$0	\$0	\$0	\$0
30/2A-23	MARTIN LUTHER KING JR. BRIDGE (ILL AVE. / FAP799)	MULL	Bridge Deck R	срап	ROW	\$0 \$0	\$0 \$0	\$0 \$0	\$0 \$0	\$0 \$0
	MLK BRIDGE IN EAST ST. LOUIS				IMPL	\$170,000	\$0	\$0	\$170,000	\$0
	BRIDGE DECK SEALING - INC. \$85,000 FROM MODOT			***						_
	LENGTH (mi): 0.2		Federal:	\$136,000	TOTAL	\$170,000	\$0	\$0	\$170,000	\$0
	AIR QUALITY STAT: Exempt - 93.126 PROJ PURPOSE: Preservation		State: Local:	\$34,000 \$0	FSTIMA	TED TOTAL PRO	IFCT COST: \$1	70.000		
	1 ROJ 1 ORI OSE. 1 Testivation		Local.	φυ	ESTIMA	ILD TOTAL FROM	LCI COSI. \$1	0,000		

COUNTY: MULTI-STATE

ID O	RGANIZATION NAME/PROJECT TITLE/DESC	FUNDING CAT		OVEMENTS		2021-2024 TOTAL	2021	2022	2023	2024
OVE	T 7 (CLARK BRIDGE) R MISSISSIPPI RIVER PECTION OF CABLE STAY (INCLUDES. \$750 FROM 1	NHPP Modot)	Preliminary Eng	gineering	PE ROW IMPL	\$1,500,000 \$0 \$0	\$0 \$0 \$0	\$0 \$0 \$0	\$1,500,000 \$0 \$0	\$0 \$0 \$0
LEN AIR	GTH (mi): 0.5 QUALITY STAT: Exempt - 93.126 J PURPOSE: Preservation		Federal: State: Local:	\$1,200,000 \$300,000 \$0	TOTAL ESTIMAT	\$1,500,000 FED TOTAL PROJ	\$0 ECT COST: \$1,500,0	\$0 000	\$1,500,000	\$0

ID	ORGANIZATION NAME/PROJECT TITLE/DESC	FUNDING CAT	IMPRO	OVEMENTS		2021-2024 TOTAL	2021	2022	2023	2024
7143-24	IDOT DISTRICTWIDE ADA RAMPS VARIOUS LOCATIONS	STBG	Pedestrian Facil	lity	PE ROW IMPL	\$0 \$0 \$860,000	\$0 \$0 \$0	\$0 \$0 \$0	\$0 \$0 \$0	\$0 \$0 \$860,000
	LENGTH (mi): 0 AIR QUALITY STAT: Exempt - 93.126 PROJ PURPOSE: Preservation		Federal: State: Local:	\$688,000 \$172,000 \$0	TOTAL ESTIMA	\$860,000 FED TOTAL PRO	\$0 DJECT COST: \$86	\$0 0,000	\$0	\$860,000
6650-19	IDOT DISTRICTWIDE ADA RAMPS VARIOUS LOCATIONS	STBG	Pedestrian Facil	ity	PE ROW IMPL	\$0 \$0 \$2,360,000	\$0 \$0 \$740,000	\$0 \$0 \$800,000	\$0 \$0 \$820,000	\$0 \$0 \$0
	LENGTH (mi): 0 AIR QUALITY STAT: Exempt - 93.126 PROJ PURPOSE: Preservation		Federal: State: Local:	\$1,888,000 \$472,000 \$0	TOTAL ESTIMA	\$2,360,000 TED TOTAL PRO	\$740,000 DJECT COST: \$3,9	\$800,000	\$820,000	\$0
5329A-10	6 IDOT DISTRICTWIDE ARCHEOLOGY VARIOUS LOCATIONS	STATE	Archaeology		PE ROW IMPL	\$0 \$0 \$2,000,000	\$0 \$0 \$2,000,000	\$0 \$0 \$0	\$0 \$0 \$0	\$0 \$0 \$0
	LENGTH (mi): 0 AIR QUALITY STAT: Exempt - 93.126 PROJ PURPOSE: Sustainable Development		Federal: State: Local:	\$0 \$2,000,000 \$0	TOTAL ESTIMA	\$2,000,000 FED TOTAL PRO	\$2,000,000 DJECT COST: \$5,0	\$0 150,000	\$0	\$0
5329B-10	6 IDOT DISTRICTWIDE ARCHEOLOGY VARIOUS LOCATIONS	STATE	Archaeology		PE ROW IMPL	\$0 \$0 \$2,000,000	\$0 \$0 \$0	\$0 \$0 \$1,000,000	\$0 \$0 \$1,000,000	\$0 \$0 \$0
	LENGTH (mi): 0 AIR QUALITY STAT: Exempt - 93.126 PROJ PURPOSE: Sustainable Development		Federal: State: Local:	\$0 \$2,000,000 \$0	TOTAL ESTIMA	\$2,000,000 FED TOTAL PRO	\$0 DJECT COST: \$2,0	\$1,000,000 000,000	\$1,000,000	\$0
2868-98	IDOT DISTRICTWIDE MAINTENANCE PROJ VARIOUS LOCATIONS RESURFACE ROAD, REPAIR BRIDGE DECK	STATE	Resurfacing Bridge Deck Re Miscellaneous	pair	PE ROW IMPL	\$0 \$0 \$22,968,000	\$0 \$0 \$5,742,000	\$0 \$0 \$5,742,000	\$0 \$0 \$5,742,000	\$0 \$0 \$5,742,000
	LENGTH (mi): 0 AIR QUALITY STAT: Exempt - 93.126 PROJ PURPOSE: Preservation		Federal: State: Local:	\$0 \$22,968,000 \$0		\$22,968,000 TED TOTAL PRO	\$5,742,000 DJECT COST: \$31	\$5,742,000 ,970,000	\$5,742,000	\$5,742,000

ID	ORGANIZATION NAME/PROJECT TITLE/DESC	FUNDING CAT	IMPRO	OVEMENTS		2021-2024 TOTAL	2021	2022	2023	2024
6993-21	IDOT DISTRICT-WIDE PAVEMENT & BRIDGE PRESERVATION VARIOUS LOCATIONS	STBG	Resurfacing Bridge(s)		PE ROW IMPL	\$0 \$0 \$27,000,000	\$0 \$0 \$0	\$0 \$0 \$9,000,000	\$0 \$0 \$9,000,000	\$0 \$0 \$9,000,000
	LENGTH (mi): 0 AIR QUALITY STAT: Exempt - 93.126 PROJ PURPOSE: Preservation		Federal: State: Local:	\$21,600,000 \$5,400,000 \$0	TOTAL ESTIMA	, ,,,,,,,,	\$0 DJECT COST: \$27	\$9,000,000 7,000,000	\$9,000,000	\$9,000,000
6987Z-21	IDOT - C-98-036-22 DISTRICTWIDE PAVEMENT PATCHING VARIOUS LOCATIONS	STATE	Resurfacing		PE ROW IMPL	\$0 \$0 \$1,680,000	\$0 \$0 \$600,000	\$0 \$0 \$480,000	\$0 \$0 \$600,000	\$0 \$0 \$0
	LENGTH (mi): 0 AIR QUALITY STAT: Exempt - 93.126 PROJ PURPOSE: Preservation		Federal: State: Local:	\$0 \$1,680,000 \$0	TOTAL ESTIMA	, , ,	\$600,000 DJECT COST: \$1,	\$480,000 680,000	\$600,000	\$0
6994-20	IDOT DISTRICTWIDE PRELIM ENG NEEDS VARIOUS LOCATIONS PRELIMINARY ENGINEERING/UTILITY ENG. COORDINA	STATE	Preliminary Eng	zineering	PE ROW IMPL	\$73,700,000 \$0 \$0	\$20,150,000 \$0 \$0	\$21,600,000 \$0 \$0	\$18,000,000 \$0 \$0	\$13,950,000 \$0 \$0
	LENGTH (mi): 0 AIR QUALITY STAT: Exempt - 93.126 PROJ PURPOSE: Preservation	ATION	Federal: State: Local:	\$0 \$73,700,000 \$0	TOTAL ESTIMA		\$20,150,000 DJECT COST: \$86	\$21,600,000 5,300,000	\$18,000,000	\$13,950,000
6670A-1	7 IDOT DISTRICTWIDE RAILROAD FLAGGER VARIOUS LOCATIONS	STATE	Miscellaneous		PE ROW IMPL	\$0 \$0 \$600,000	\$0 \$0 \$200,000	\$0 \$0 \$200,000	\$0 \$0 \$200,000	\$0 \$0 \$0
	LENGTH (mi): 0 AIR QUALITY STAT: Exempt - 93.126 PROJ PURPOSE: Safety		Federal: State: Local:	\$0 \$600,000 \$0	TOTAL ESTIMA	\$600,000 TED TOTAL PRO	\$200,000 DJECT COST: \$76	\$200,000 50,000	\$200,000	\$0
7144-24	IDOT DISTRICTWIDE SAFETY IMPROVEMENTS VARIOUS LOCATIONS SAFETY IMPROVEMENTS	HSIP	Miscellaneous		PE ROW IMPL	\$0 \$0 \$7,196,000	\$0 \$0 \$0	\$0 \$0 \$0	\$0 \$0 \$0	\$0 \$0 \$7,196,000
	LENGTH (mi): 0 AIR QUALITY STAT: Exempt - 93.126 PROJ PURPOSE: Safety		Federal: State: Local:	\$6,476,000 \$720,000 \$0	TOTAL ESTIMA	, , ,	\$0 DJECT COST: \$7,	\$0 196,000	\$0	\$7,196,000

ID	ORGANIZATION NAME/PROJECT TITLE/DESC	FUNDING CAT	IMPRO	OVEMENTS		2021-2024 TOTAL	2021	2022	2023	2024
6686-17	IDOT DISTRICTWIDE SAFETY IMPROVEMENTS VARIOUS LOCATIONS SAFETY IMPROVEMENTS	HSIP	Miscellaneous		PE ROW IMPL	\$0 \$0 \$21,588,000	\$0 \$0 \$7,196,000	\$0 \$0 \$7,196,000	\$0 \$0 \$7,196,000	\$0 \$0 \$0
	LENGTH (mi): 0 AIR QUALITY STAT: Exempt - 93.126 PROJ PURPOSE: Safety		Federal: State: Local:	\$19,428,000 \$2,160,000 \$0		\$21,588,000 TED TOTAL PRO	\$7,196,000 DJECT COST: \$42	\$7,196,000 ,761,000	\$7,196,000	\$0
6670D-24	IDOT DISTRICTWIDE UTILITY RELOCATIONS VARIOUS LOCATIONS	STATE	Utility Adjustme	ent	PE ROW IMPL	\$0 \$0 \$200,000	\$0 \$0 \$0	\$0 \$0 \$0	\$0 \$0 \$200,000	\$0 \$0 \$0
	LENGTH (mi): 0 AIR QUALITY STAT: Exempt - 93.126 PROJ PURPOSE: Preservation		Federal: State: Local:	\$0 \$200,000 \$0	TOTAL ESTIMA	\$200,000 TED TOTAL PRO	\$0 DJECT COST: \$20	\$0 0,000	\$200,000	\$0
6670C-17	DIDOT DISTRICTWIDE UTILITY RELOCATIONS VARIOUS LOCATIONS	STATE	Utility Adjustme	ent	PE ROW IMPL	\$0 \$0 \$400,000	\$0 \$0 \$200,000	\$0 \$0 \$200,000	\$0 \$0 \$0	\$0 \$0 \$0
	LENGTH (mi): 0 AIR QUALITY STAT: Exempt - 93.126 PROJ PURPOSE: Preservation		Federal: State: Local:	\$0 \$400,000 \$0	TOTAL ESTIMA	\$400,000 TED TOTAL PRO	\$200,000 DJECT COST: \$77	\$200,000 0,000	\$0	\$0
4373A-21	IDOT ENVIRONMENTAL MAINTENANCE & TREE MITIGATION DISTRICTWIDE-VARIOUS LOCATION	STATE	Miscellaneous		PE ROW IMPL	\$0 \$0 \$140,000	\$0 \$0 \$140,000	\$0 \$0 \$0	\$0 \$0 \$0	\$0 \$0 \$0
	LENGTH (mi): 0 AIR QUALITY STAT: Exempt - 93.126 PROJ PURPOSE: Preservation		Federal: State: Local:	\$0 \$140,000 \$0	TOTAL ESTIMA	\$140,000 TED TOTAL PRO	\$140,000 DJECT COST: \$14	\$0 0,000	\$0	\$0
4079A-24	IDOT GUARDRAIL/MEDIAN CABLE INSTALL DISTRICTWIDE VARIOUS LOCATIONS	STATE	Miscellaneous		PE ROW IMPL	\$0 \$0 \$1,100,000	\$0 \$0 \$0	\$0 \$0 \$0	\$0 \$0 \$0	\$0 \$0 \$1,100,000
	LENGTH (mi): 0 AIR QUALITY STAT: Exempt - 93.126 PROJ PURPOSE: Safety		Federal: State: Local:	\$0 \$1,100,000 \$0	TOTAL ESTIMA	\$1,100,000 TED TOTAL PRO	\$0 DJECT COST: \$1,1	\$0 100,000	\$0	\$1,100,000

ID	ORGANIZATION NAME/PROJECT TITLE/DESC	FUNDING CAT	IMPROV	/EMENTS		2021-2024 TOTAL	2021	2022	2023	2024
4079-04	IDOT - C-98-322-18 GUARDRAIL/MEDIAN CABLE INSTALL DISTRICTWIDE VARIOUS LOCATIONS	STATE	Miscellaneous		PE ROW IMPL	\$0 \$0 \$3,100,000	\$0 \$0 \$1,000,000	\$0 \$0 \$1,000,000	\$0 \$0 \$1,100,000	\$0 \$0 \$0
	LENGTH (mi): 0 AIR QUALITY STAT: Exempt - 93.126 PROJ PURPOSE: Safety		Federal: State: Local:	\$0 \$3,100,000 \$0	TOTAL ESTIMA	\$3,100,000 FED TOTAL PRO	\$1,000,000 DJECT COST: \$5,0	\$1,000,000 800,000	\$1,100,000	\$0
4371A-23	IDOT LAND ACQUISITION DISTRICTWIDE - VARIOUS LOCATIONS PRE- AND POST-ACQUISITION ACTIVITIES	STATE	Land Acquisition		PE ROW IMPL	\$0 \$550,000 \$0	\$0 \$0 \$0	\$0 \$0 \$0	\$0 \$550,000 \$0	\$0 \$0 \$0
	ALENGTH (mi): 0 AIR QUALITY STAT: Exempt - 93.126 PROJ PURPOSE: Preservation		Federal: State: Local:	\$0 \$550,000 \$0	TOTAL ESTIMA	\$550,000 FED TOTAL PRO	\$0 DJECT COST: \$55	\$0 0,000	\$550,000	\$0
4371-06	IDOT LAND ACQUISITION DISTRICTWIDE - VARIOUS LOCATIONS PRE- AND POST-ACQUISITION ACTIVITIES	STATE	Land Acquisition		PE ROW IMPL	\$0 \$1,350,000 \$0	\$0 \$550,000 \$0	\$0 \$800,000 \$0	\$0 \$0 \$0	\$0 \$0 \$0
	LENGTH (mi): 0 AIR QUALITY STAT: Exempt - 93.126 PROJ PURPOSE: Preservation		Federal: State: Local:	\$0 \$1,350,000 \$0	TOTAL ESTIMA	\$1,350,000 FED TOTAL PRO	\$550,000 DJECT COST: \$5,	\$800,000	\$0	\$0
4374A-24	IDOT MISCELLANEOUS LAND ACQUISITION DISTRICTWIDE - VARIOUS LOCATIONS	STATE	Land Acquisition		PE ROW IMPL	\$0 \$500,000 \$0	\$0 \$0 \$0	\$0 \$0 \$0	\$0 \$0 \$0	\$0 \$500,000 \$0
	LENGTH (mi): 0 AIR QUALITY STAT: Exempt - 93.126 PROJ PURPOSE: Preservation		Federal: State: Local:	\$0 \$500,000 \$0	TOTAL ESTIMA	\$500,000 FED TOTAL PRO	\$0 DJECT COST: \$50	\$0	\$0	\$500,000
4374-06	IDOT MISCELLANEOUS LAND ACQUISITION DISTRICTWIDE - VARIOUS LOCATIONS	STATE	Land Acquisition		PE ROW IMPL	\$0 \$1,500,000 \$0	\$0 \$500,000 \$0	\$0 \$500,000 \$0	\$0 \$500,000 \$0	\$0 \$0 \$0
	LENGTH (mi): 0 AIR QUALITY STAT: Exempt - 93.126 PROJ PURPOSE: Preservation		Federal: State: Local:	\$0 \$1,500,000 \$0	TOTAL ESTIMA	\$1,500,000 FED TOTAL PRO	\$500,000 DJECT COST: \$2,4	\$500,000 400,000	\$500,000	\$0

COUNTY: REGIONAL-I

ID	ORGANIZATION NAME/PROJECT TITLE/DESC	FUNDING CAT	IMPROV	/EMENTS		2021-2024 TOTAL	2021	2022	2023	2024
2745A-2	21 IDOT MISCELLANEOUS PROJECTS DISTRICTWIDE-VARIOUS LOCATIONS	STATE	Miscellaneous		PE ROW IMPL	\$0 \$0 \$500,000	\$0 \$0 \$500,000	\$0 \$0 \$0	\$0 \$0 \$0	\$0 \$0 \$0
	LENGTH (mi): 0 AIR QUALITY STAT: Exempt - 93.126 PROJ PURPOSE: Preservation		Federal: State: Local:	\$0 \$500,000 \$0	TOTAL ESTIMAT	\$500,000 ED TOTAL PRO	\$500,000 JECT COST: \$500,	\$0 ,000	\$0	\$0
2669-98	VARIOUS PROJECTS AMERICAN BOTTOMS DEEP WELLS AND PUMPS REPAIRS	STATE	Miscellaneous		PE ROW IMPL	\$0 \$0 \$100,000	\$0 \$0 \$100,000	\$0 \$0 \$0	\$0 \$0 \$0	\$0 \$0 \$0
	LENGTH (mi): 0 AIR QUALITY STAT: Exempt - 93.126 PROJ PURPOSE: Preservation		Federal: State: Local:	\$0 \$100,000 \$0	TOTAL ESTIMAT	\$100,000 ED TOTAL PRO	\$100,000 JECT COST: \$1,00	\$0 00,000	\$0	\$0

ID	ORGANIZATION NAME/PROJECT TITLE/DESC	FUNDING CAT	IMPROV	/EMENTS		2021-2024 TOTAL	2021	2022	2023	2024	
6987Y-23	3 IDOT	STATE	Land Acquisition		PE	\$0	\$0	\$0	\$0	\$0	
	COLLINSVILLE RD SCHOENBERGER CREEK 0.5 MI E OF IL 203 LAND ACQUISITION, UTILITY RELOCATE		Utility Adjustmen	t	ROW IMPL	\$100,000 \$100,000	\$0 \$0	\$0 \$0	\$100,000 \$0	\$0 \$100,000	
	LENGTH (mi): 0 AIR QUALITY STAT: Exempt - 93.126		Federal: State:	\$0 \$200,000	TOTAL	\$200,000	\$0	\$0	\$100,000	\$100,000	
	PROJ PURPOSE: Preservation		Local:	\$0	ESTIMA	TED TOTAL PROJ	ECT COST: \$4,	,000,000			
7100R-21	1 IDOT	STBG	Land Acquisition		PE	\$0	\$0	\$0	\$0	\$0	
	FOREST BLVD		Utility Adjustmen	t	ROW	\$50,000	\$0	\$0	\$0	\$50,000	
	SCHOENBERGER CREEK W OF IL 111 IN WASHINGTO LAND ACO; UTIL ADJ; BRIDGE REPLACEMENT	N PARK	Replace Bridge(s))	IMPL	\$1,950,000	\$0	\$0	\$0	\$1,950,000	
	LENGTH (mi): 0.1 AIR QUALITY STAT: Exempt - 93.126		Federal: State:	\$1,520,000 \$480,000	TOTAL	\$2,000,000	\$0	\$0	\$0	\$2,000,000	
	PROJ PURPOSE: Preservation		Local:	\$0	ESTIMA	TED TOTAL PROJ	ECT COST: \$2,	,000,000			
6987A-23	3 IDOT - C-98-067-19	NHPP	Resurfacing		PE	\$0	\$0	\$0	\$0	\$0	
	I-255/US 50		Bridge Deck Repa		ROW	\$0	\$0	\$0	\$0	\$0	
	0.2 MI N OF IL 157 TO IL 15 RESURFACING, BRIDGE REPAIR, BRIDGE DECK OVE	RLAY	Rehabilitate Bridg	ge(s)	IMPL	\$43,000,000	\$0	\$0	\$43,000,000	\$0	
	LENGTH (mi): 3.51 AIR QUALITY STAT: Exempt - 93.126		Federal: State:	\$38,700,000 \$4,300,000	TOTAL	\$43,000,000	\$0	\$0	\$43,000,000	\$0	
	PROJ PURPOSE: Preservation		Local:	\$0	ESTIMATED TOTAL PROJECT COST: \$43,000,000						
7100J-24	IDOT - C-98-078-19	NHPP	Resurfacing		PE	\$0	\$0	\$0	\$0	\$0	
	I-255/US 50/IL 3		Bridge Deck Repa	air	ROW	\$0	\$0	\$0	\$0	\$0	
	IL 3 AT DUPO TO 0.2 MI N OF IL 157 RESURFACING; RAMP REPAIR;BRIDGE REPAIR				IMPL	\$31,500,000	\$0	\$0	\$0	\$31,500,000	
	LENGTH (mi): 3.08 AIR QUALITY STAT: Exempt - 93.126		Federal: State:	\$28,350,000 \$3,150,000	TOTAL	\$31,500,000	\$0	\$0	\$0	\$31,500,000	
	PROJ PURPOSE: Preservation		Local:	\$0	ESTIMA	TED TOTAL PROJ	ECT COST: \$3	1,500,000			
6671A-22	2 IDOT	NHPP	Rehabilitate Bridg	ge(s)	PE	\$0	\$0	\$0	\$0	\$0	
	I-55/70/ US 40			,	ROW	\$0	\$0	\$0	\$0	\$0	
	B & O, CONRAIL & TRRA RR IN EAST ST LOUIS BRIDGE REHABILITATION, BRIDGE REPAIR,BRIDGE	PAINTING			IMPL	\$23,000,000	\$0	\$23,000,000	\$0	\$0	
	LENGTH (mi): 0.1 AIR QUALITY STAT: Exempt - 93.126	. –	Federal: State:	\$20,700,000 \$2,300,000	TOTAL	\$23,000,000	\$0	\$23,000,000	\$0	\$0	
	PROJ PURPOSE: Preservation		Local:	\$2,300,000	FSTIMA	TED TOTAL PROJ	FCT COST: \$2	3 000 000			

ORGANIZATION NAME/PROJECT TITLE/DESC	FUNDING CAT	IMPROVEMENTS			2021-2024 TOTAL	2021	2022	2023	2024
	NHPP			PE	\$0	\$0	\$0	\$0	\$0
MISSISSIPPI RIVER TO I-64 (TRI-LEVEL) INTERCHANGE		Roadway Reco	onstruction	ROW IMPL	\$0 \$59,000,000	\$0 \$0	\$0 \$0	\$0 \$0	\$0 \$59,000,000
LENGTH (mi): 2.73		Federal: State:	\$53,100,000 \$5,900,000	TOTAL	\$59,000,000	\$0	\$0	\$0	\$59,000,000
PROJ PURPOSE: Preservation		Local:	\$0	ESTIMA	TED TOTAL PRO	DJECT COST: \$59	9,000,000		
IDOT - C-98-027-20	NHPP	Lighting		PE	\$0	\$0	\$0	\$0	\$0
I-55/I-64/US 40/IL 3/I-70				ROW	\$0	\$0	\$0	\$0	\$0
(NGE)			IMPL	\$5,000,000	\$0	\$5,000,000	\$0	\$0
LENGTH (mi): 3.16		Federal:	\$4,500,000	TOTAL	\$5,000,000	\$0	\$5,000,000	\$0	\$0
PROJ PURPOSE: Preservation		Local:			TED TOTAL PRO	DJECT COST: \$5,	000,000		
IDOT - C-98-084-20	NHPP			PE	\$3,500,000	\$1,000,000	\$2,500,000	\$0	\$0
I-64					\$1,000,000		\$0		\$0
		Land Acquisiti	on	IMPL	\$28,000,000	\$4,000,000	\$24,000,000	\$0	\$0
LENGTH (mi): 0.1		Federal:	\$22,950,000	TOTAL	\$32,500,000	\$6,000,000	\$26,500,000	\$0	\$0
PROJ PURPOSE: Preservation		Local:	\$9,550,000	ESTIMATED TOTAL PROJECT COST: \$39,500,000					
IDOT	NHPP	Preliminary Fr	ngineering II	PE	\$0	\$0	\$0	\$0	\$0
I-64/US 50	11111			ROW	\$0	\$0	\$0	\$0	\$0
W OF GREENMOUNT RD TO 1.1 MI W OF IL 158	PNC			IMPL	\$34,000,000	\$0	\$0	\$34,000,000	\$0
LENGTH (mi): 2.18	ING	Federal:	\$27,200,000	TOTAL	\$34,000,000	\$0	\$0	\$34,000,000	\$0
AIR QUALITY STAT: Regionally Significant		State:	\$6,800,000						
PROJ PURPOSE: Congestion		Local:	\$0	ESTIMA	TED TOTAL PRO	DJECT COST: \$36	5,000,000		
IDOT - C-98-083-20	STBG	Rehabilitate B	ridge(s)	PE	\$0	\$0	\$0	\$0	\$0
IL 111				ROW	\$0	\$0	\$0	\$0	\$0
AT CONRAIL/ B & O RAILROAD BRIDGE REHABILITATION/JOINT REPAIR				IMPL	\$5,300,000	\$300,000	\$5,000,000	\$0	\$0
LENGTH (mi): 0.1		Federal:	\$4,000,000	TOTAL	\$5,300,000	\$300,000	\$5,000,000	\$0	\$0
AIR QUALITY STAT: Exempt - 93.126 PROJ PURPOSE: Preservation		State: Local:	\$1,300,000 \$0	FSTIM A	TED TOTAL PRO	DIFCT COST: \$5	300 000		
1	IDOT I-55/I-64/US 40/IL 3 MISSISSIPPI RIVER TO I-64 (TRI-LEVEL) INTERCHANGE RECONSTRUCTION; BRIDGE REHABILITATION LENGTH (mi): 2.73 AIR QUALITY STAT: Exempt - 93.126 PROJ PURPOSE: Preservation IDOT - C-98-027-20 I-55/I-64/US 40/IL 3/I-70 MISSISSIPPI RIVER TO E OF I-64 (TRI-LEVEL INTERCHAN LIGHTING LENGTH (mi): 3.16 AIR QUALITY STAT: Exempt - 93.126 PROJ PURPOSE: Preservation IDOT - C-98-084-20 I-64 AT IL 111 BRIDGE REPLACEMENT - DIAMOND INTERCHANGE LENGTH (mi): 0.1 AIR QUALITY STAT: Exempt - 93.127 PROJ PURPOSE: Preservation I IDOT I-64/US 50 W OF GREENMOUNT RD TO 1.1 MI W OF IL 158 PE II, ADDITIONAL LANES; BRIDGE REPAIR; RESURFAC LENGTH (mi): 2.18 AIR QUALITY STAT: Regionally Significant PROJ PURPOSE: Congestion IDOT - C-98-083-20 IL 111 AT CONRAIL/ B & O RAILROAD BRIDGE REHABILITATION/JOINT REPAIR LENGTH (mi): 0.1 AIR QUALITY STAT: Exempt - 93.126	BIDOT NHPP 1-55/I-64/US 40/IL 3 MISSISSIPPI RIVER TO I-64 (TRI-LEVEL) INTERCHANGE RECONSTRUCTION; BRIDGE REHABILITATION LENGTH (mi): 2.73 AIR QUALITY STAT: Exempt - 93.126 PROJ PURPOSE: Preservation IDOT - C-98-027-20 NHPP I-55/I-64/US 40/IL 3/I-70 MISSISSIPPI RIVER TO E OF I-64 (TRI-LEVEL INTERCHANGE) LIGHTING LENGTH (mi): 3.16 AIR QUALITY STAT: Exempt - 93.126 PROJ PURPOSE: Preservation IDOT - C-98-084-20 NHPP I-64 AT IL 111 BRIDGE REPLACEMENT - DIAMOND INTERCHANGE LENGTH (mi): 0.1 AIR QUALITY STAT: Exempt - 93.127 PROJ PURPOSE: Preservation I IDOT NHPP I-64/US 50 W OF GREENMOUNT RD TO 1.1 MI W OF IL 158 PE II, ADDITIONAL LANES; BRIDGE REPAIR; RESURFACING LENGTH (mi): 2.18 AIR QUALITY STAT: Regionally Significant PROJ PURPOSE: Congestion IDOT - C-98-083-20 STBG IL 111 AT CONRAIL/ B & O RAILROAD BRIDGE REHABILITATION/JOINT REPAIR LENGTH (mi): 0.1 AIR QUALITY STAT: Exempt - 93.126	3 IDOT NHPP Rehabilitate B Roadway Recommissions of the properties	SIDOT	S DOT 1-55/1-64/US 40/IL 3 Rehabilitate Bridge(s) PE	DOT - C-98-027-20	BODT	IDOT	BOT STATE STATE

ID	ORGANIZATION NAME/PROJECT TITLE/DESC	FUNDING CAT	IMPR	OVEMENTS		2021-2024 TOTAL	2021	2022	2023	2024
6986Z-2	2 IDOT - C-98-075-19	STBG	Resurfacing		PE	\$0	\$0	\$0	\$0	\$0
	IL 13 SOUTH BELT EAST TO NOCTURNE CT IN BELLEVILLE				ROW IMPL	\$0 \$500,000	\$0 \$500,000	\$0 \$0	\$0 \$0	\$0 \$0
	RESURFACING LENGTH (mi): 0.84		Federal:	\$400,000	TOTAL	\$500,000	\$500,000	\$0	\$0	\$0
	AIR QUALITY STAT: Exempt - 93.126 PROJ PURPOSE: Preservation		State: Local:	\$100,000 \$0		TED TOTAL PRO	. ,	**	ΨΟ	Ψ
6988E-2	0 IDOT - C-98-115-20	NHPP	Land Acquisition		PE	\$0	\$0	\$0	\$0	\$0
	IL 158 RELOCATED IL 177 TO IL 161		New 2-lane Ros	adway	ROW IMPL	\$500,000 \$16,500,000	\$0 \$0	\$500,000 \$500,000	\$0 \$16,000,000	\$0 \$0
	PE II, NEW ROAD LENGTH (mi): 1.15 AIR OHALITY STAT. Project Significant		Federal:	\$12,800,000	TOTAL	\$17,000,000	\$0	\$1,000,000	\$16,000,000	\$0
	AIR QUALITY STAT: Regionally Significant PROJ PURPOSE: Congestion		State: Local:	\$4,200,000 \$0	ESTIMA	TED TOTAL PRO	JECT COST: \$20	,000,000		
6987W-2	23 IDOT - C-98-086-19	NHPP	Resurfacing		PE	\$0	\$0	\$0	\$0	\$0
	IL 159 ALEXA DR TO 0.1 MI S OF DOUGLAS AVE IN BELLEVILI	LE			ROW IMPL	\$0 \$1,800,000	\$0 \$0	\$0 \$0	\$0 \$1,800,000	\$0 \$0
	RESURFACING; ADA IMPROVEMENTS LENGTH (mi): 0.94		Federal:	\$1,440,000	TOTAL	\$1,800,000	\$0	\$0	\$1,800,000	\$0
	AIR QUALITY STAT: Exempt - 93.126 PROJ PURPOSE: Preservation		State: Local:	\$360,000 \$0	ESTIMA	TED TOTAL PRO	JECT COST: \$1,	800,000		
6987X-2	3 IDOT	NHPP	Resurfacing		PE	\$0	\$0	\$0	\$0	\$0
0,0,112	IL 159		resurrasing		ROW	\$0	\$0	\$0	\$0	\$0
	WASHINGTON ST TO 0.2 MI S OF IL 13/158 IN BELLEVILI RESURFACING; ADA IMPROVEMENTS	LE			IMPL	\$1,800,000	\$0	\$0	\$1,800,000	\$0
	LENGTH (mi): 0.87		Federal:	\$1,440,000	TOTAL	\$1,800,000	\$0	\$0	\$1,800,000	\$0
	AIR QUALITY STAT: Exempt - 93.126 PROJ PURPOSE: Preservation		State: Local:	\$360,000 \$0	ESTIMA	TED TOTAL PRO	JECT COST: \$1,	800,000		
6987O-2	2 IDOT - C-98-178-18	STBG	Roadway Recor	nstruction	PE	\$0	\$0	\$0	\$0	\$0
0,0,0 2	IL 177	5120	Troud way Troub		ROW	\$0	\$0	\$0	\$0	\$0
	COUNTY RD TO MINE RD IN MASCOUTAH RECONSTRUCTION, ADA IMPROVEMENTS				IMPL	\$11,000,000	\$0	\$0	\$11,000,000	\$0
	LENGTH (mi): 1.66 AIR QUALITY STAT: Exempt - 93.126		Federal: State:	\$8,800,000 \$2,200,000	TOTAL	\$11,000,000	\$0	\$0	\$11,000,000	\$0
	PROJ PURPOSE: Preservation		Local:	\$0	ESTIMA	TED TOTAL PRO	JECT COST: \$11	.000.000		

ID	ORGANIZATION NAME/PROJECT TITLE/DESC	FUNDING CAT	NG IMPROVEMENTS			2021-2024 TOTAL	2021	2022	2023	2024
4707C-2		STBG	Land Acquisition		PE	\$5,000,000	\$0	\$5,000,000	\$0	\$0
	IL 3 CONNECTOR COLLINSVILLE RD TO IL 3/203		New 2-lane Roa	adway	ROW IMPL	\$10,000,000 \$5,500,000	\$0 \$0	\$0 \$500,000	\$10,000,000 \$0	\$0 \$5,000,000
	LAND ACQUISITION LENGTH (mi): 1.5 AIR QUALITY STAT: Regionally Significant		Federal: State:	\$12,000,000 \$8,500,000	TOTAL	\$20,500,000	\$0	\$5,500,000	\$10,000,000	\$5,000,000
	PROJ PURPOSE: Congestion		Local:	\$8,300,000	ESTIMA	ΓED TOTAL PROJ	ECT COST: \$81	,500,000		
6987P-20) IDOT	STBG	Preliminary Eng	gineering	PE	\$3,000,000	\$0	\$0	\$3,000,000	\$0
0,0,1 2	IL 4/IL 15	2120	Replace Bridge		ROW	\$1,000,000	\$0	\$0	\$0	\$1,000,000
	AT KASKASKIA RIVER 0.2 MI E/O IL 4 PE I & II; LAND ACQ		1 5	()	IMPL	\$0	\$0	\$0	\$0	\$0
	LENGTH (mi): 0 AIR QUALITY STAT: Exempt - 93.126		Federal: State:	\$2,400,000 \$1,600,000	TOTAL	\$4,000,000	\$0	\$0	\$3,000,000	\$1,000,000
	PROJ PURPOSE: Preservation		Local:	\$0	ESTIMA	TED TOTAL PROJ	ECT COST: \$46	5,000,000		
6448-15	IDOT	STBG	Preliminary Eng	gineering	PE	\$1,200,000	\$0	\$0	\$0	\$1,200,000
	LEBANON BYPASS		Land Acquisition		ROW	\$500,000	\$0	\$500,000	\$0	\$0
	IL 4 TO US 50 EAST OF LEBANON PRELIMINARY ENGINEERING, LAND ACO., UTILITIES.	NEW RD	New 2-lane Roa	adway	IMPL	\$37,300,000	\$300,000	\$4,000,000	\$0	\$33,000,000
	LENGTH (mi): 2.7 AIR QUALITY STAT: Regionally Significant	,	Federal: State:	\$28,400,000 \$10,600,000	TOTAL	\$39,000,000	\$300,000	\$4,500,000	\$0	\$34,200,000
	PROJ PURPOSE: Congestion		Local:	\$10,000,000	ESTIMA	ГЕD TOTAL PROJ	ECT COST: \$42	2,800,000		
7100S-24	4 IDOT - C-98-082-19	STBG	Land Acquisition	on	PE	\$0	\$0	\$0	\$0	\$0
	OLD US 50		Culvert		ROW	\$50,000	\$0	\$0	\$0	\$50,000
	W TRIB E BRANCH TO SILVER CREEK E OF SUMMERF LAND ACQ;UTIL ADJ;CULVERT REPLACEMENT	IELD RD	Utility Adjustm	nent	IMPL	\$450,000	\$0	\$0	\$0	\$450,000
	LENGTH (mi): 0.1 AIR QUALITY STAT: Exempt - 93.126		Federal: State:	\$320,000 \$180,000	TOTAL	\$500,000	\$0	\$0	\$0	\$500,000
	PROJ PURPOSE: Preservation		Local:	\$0	ESTIMA	TED TOTAL PROJ	ECT COST: \$50	00,000		

Attachment B – IDOT Engineering Only Projects

FISCAL YEARS 2021-2024 TRANSPORTATION IMPROVEMENT PROGRAM ATTACHMENT B - IDOT ENGINEERING ONLY PROJECTS

COUNTY: MADISON

ID	ORGANIZATION	NAME/PROJECT TITLE/DESC	FUNDING CAT	IMPR	OVEMENTS		2021-2024 TOTAL	2021	2022	2023	2024
6804K-2	IL 140	140 ONUMENT AVE TO ANNEX ST IN ALTON	NHPP	Preliminary En	gineering	PE \$1,500,000 \$0 ROW \$0 \$0 IMPL \$0 \$0		\$0	\$0 \$0 \$0	\$0 \$0 \$0	\$1,500,000 \$0 \$0
	LENGTH (mi): AIR QUALITY STAT PROJ PURPOSE:	2.03		Federal: State: Local:	\$1,200,000 \$300,000 \$0	TOTAL ESTIMA	\$1,500,000 TED TOTAL PROJ	\$0 FCT COST: \$37.0	\$0	\$0	\$1,500,000
	TROUTERIOSE.	1 leser varion		Local.	Ψ0	ESTIMIT.	TED TOTAL TROU				
6988F-2	1 IDOT		NHPP	Preliminary En	gineering	PE	\$2,000,000	\$0	\$0	\$2,000,000	\$0
	US 40			·	•	ROW	\$0	\$0	\$0	\$0	\$0
	E OF FORMOSA RD PE (PHASE I & II)	TO BETHANY DR				IMPL	\$0	\$0	\$0	\$0	\$0
	LENGTH (mi):	2.9 Ergionally Significant		Federal: State:	\$1,600,000 \$400,000	TOTAL	\$2,000,000	\$0	\$0	\$2,000,000	\$0
	PROJ PURPOSE:	Congestion		Local: \$400,000		ESTIMATED TOTAL PROJECT COST: \$35,000,000					

FISCAL YEARS 2021-2024 TRANSPORTATION IMPROVEMENT PROGRAM ATTACHMENT B - IDOT ENGINEERING ONLY PROJECTS

ID	ORGANIZATION NAME/PROJECT TITLE/DESC	FUNDING CAT		OVEMENTS		2021-2024 TOTAL	2021	2022	2023	2024
6988B-2	6988B-21 IDOT IL 3 S OF MONSANTO AVE TO S OF QUEENY AVE		Preliminary Engineering I Preliminary Engineering II		PE ROW IMPL	\$2,000,000 \$0 \$0	\$0 \$0 \$0	\$0 \$0 \$0	\$0 \$0 \$0	\$2,000,000 \$0 \$0
	PE (PHASE I & II) LENGTH (mi): 0.46 AIR QUALITY STAT: Regionally Significant PROJ PURPOSE: Congestion		Federal: State: Local:	\$1,600,000 \$400,000 \$0	TOTAL ESTIMAT	\$2,000,000 TED TOTAL PROJ	\$0 ECT COST: \$6,47	\$0 79,000	\$0	\$2,000,000

Attachment C – St. Clair County Transit District

FISCAL YEARS 2021-2024 TRANSPORTATION IMPROVEMENT PROGRAM ATTACHMENT C - ST. CLAIR CO TRANSIT DISTRICT

ID	ORGANIZATION NAME/PROJECT TITLE/DESC	FUNDING CAT	IMPR	OVEMENTS		2021-2024 TOTAL	2021	2022	2023	2024
7148-21	ST. CLAIR COUNTY TRANSIT DISTRICT MID-AMERICA METROLINK EXTENSION SCOTT AFB TO MID-AMERICA AIRPORT - EXTEND FR FROM AIRPORT TO REIDER RD	STATE RONTAGE RD			PE ROW IMPL	\$10,000,000 \$0 \$96,000,000	\$10,000,000 \$0 \$0	\$0 \$0 \$96,000,000	\$0 \$0 \$0	\$0 \$0 \$0
	LENGTH (mi): 5 AIR QUALITY STAT: Regionally Significant PROJ PURPOSE: Sustainable Development		Federal: State: Local:	\$0 \$96,000,000 \$10,000,000		\$106,000,000 ATED TOTAL PR	\$10,000,000 ROJECT COST: \$1	\$96,000,000 106,000,000	\$0	\$0

Attachment D – BUILD Project Summaries

FISCAL YEARS 2021-2024 TRANSPORTATION IMPROVEMENT PROGRAM

ATTACHMENT D - BUILD PROJECT SUMMARIES

COUNTY: MULTI-STATE

ID	ORGANIZATION NAME/PROJECT TITLE/DESC	FUNDING CAT	IMPR	OVEMENTS		2021-2024 TOTAL	2021	2022	2023	2024
7149-22	ST. LOUIS BI-STATE REGIONAL PORTS IMPROVEMENT IMPROVEMENTS TO PORTS AT: GRANITE CITY, ST. LOUIS	,			PE ROW IMPL	\$0 \$0 \$26,050,000	\$0 \$0 \$0	\$0 \$0 \$26,050,000	\$0 \$0 \$0	\$0 \$0 \$0
	EAST ST. LOUIS - FACILITY UPGRADES (RR, LOADING E LENGTH (mi): 0 AIR QUALITY STAT: General Conformity PROJ PURPOSE: Goods Movement	EQUIP, SYSTEMS)	Federal: State: Local:	\$20,840,000 \$0 \$5,210,000	TOTAL ESTIMA	\$26,050,000 TED TOTAL PROJ	\$0 ECT COST: \$2	\$26,050,000 26,050,000	\$0	\$0

COUNTY: ST. LOUIS CITY

ID	ORGANIZATION NAME/PROJECT TITLE/DESC	FUNDING CAT	IMPR	OVEMENTS		2021-2024 TOTAL	2021	2022	2023	2024
6849B-2	6849B-22 ST. LOUIS JEFFERSON AVE/PARNELL ST, PHASE 2 CASS AVE TO NATURAL BRIDGE (MO 115)		Resurfacing Sidewalks Drainage Correction		PE ROW IMPL	\$0 \$0 \$10,125,000	\$0 \$0 \$0	\$0 \$0 \$10,125,000	\$0 \$0 \$0	\$0 \$0 \$0
	RESURFACING - SIDEWALKS IMPR LN REDUCT. 6 TO LENGTH (mi): 0.9 AIR QUALITY STAT: Not Regionally Significant PROJ PURPOSE: Preservation		Federal: State: Local:	\$7,950,000 \$0 \$2,175,000	TOTAL ESTIMA	\$10,125,000 ATED TOTAL PROJ	\$0 ECT COST: \$	\$10,125,000 10,125,000	\$0	\$0



Creating Solutions Across Jurisdictional Boundaries

Chair Steve Ehlmann

County Executive St. Charles County

> Vice Chair Kurt Prenzler

Chairman Madison County Board 2nd Vice Chair

Lyda Krewson Mayor, City of St. Louis

Executive Committee

Tim Brinker Presiding Commissioner Franklin County

Vicki Koerber County Board Chairman Monroe County

Members

Dennis Gannon County Executive, Jefferson County Mark A. Kern Chairman, St. Clair County Board Dr. Sam Page County Executive, St. Louis County

Honorable Rita Heard Days Councilwoman, 1st Council District St. Louis County Robert Eastern III Mayor, City of East St. Louis

Mayor, City of East St. Louis

Mark Kupsky
President, Southwestern Illinois
Council of Mayors
Cheryl Maguire
Vice President, Southwestern Illinois
Council of Mayors
Robert Marquart
Alderman, City of Union
Franklin County
Roy Mosley

St. Clair County
Lewis Reed
President, Board of Aldermen
City of St. Louis
Herbert Simmons
President, Southwestern Illinois
Metropolitan & Regional
Planning Commission
Ruth Springer
Municipal League of Metro St. Louis
Donald R. Summers, Jr.
St. Louis County
Michael Walters
Madison County
John White

Regional Citizens Barbara Geisman C. William Grogan John A. Laker Ron Williams

St. Charles County

Vacant

Non-voting Members
Holly Bieneman
Illinois Department of Transportation

Illinois Department of Commerce and Economic Opportunity Patrick McKenna Missouri Department of Transportation Taulby Roach

Bi-State Development
Aaron Willard
Missouri Office of Administration

Executive Director

James M. Wild

Memo to: Board of Directors

From: Staff

Subject: Regional Security Expenditures

Date: January 13, 2021

Staff is requesting authorization to expend funds in support of regional security that will improve the region's disaster preparedness and response capabilities. Funding will come from the U.S. Department of Homeland Security's Urban Areas Security Initiative (UASI) grant program. Attachment A summarizes purchases totaling \$95,000

Vislink Helicopter Upgrades – Staff is seeking approval to upgrade the Vislink transmitters and antennas within the region's Metro Air Support aircraft. In 2010 the STARRS Board of Directors initially approved a contract with Vislink Group to equip the region's Metro Air Support reconnaissance aircraft with live streaming video transmission equipment. In later years the region added four fixed-site receiver locations to the region's microwave network, allowing the aircraft to transmit the livestream to these sites for redistribution to viewers across the region's facilities. With some Vislink components nearing 10 years of age, upgrades are required to maintain the Vislink systems to ensure its future availability and to improve stream quality and reliability for viewers.

Staff Recommendation:

Staff recommends that the Board approve the expenditure of funds as follows:

• for the purchase of equipment and services from Integrated Microwave Technologies (IMT) associated with the Vislink systems within the region's Metro Air Support Aircraft in an amount not to exceed \$95,000;

for a total amount not to exceed \$95,000.

Gateway Tower One Memorial Drive, Suite 1600 St. Louis. MO 63102-2451

314-421-4220 618-274-2750 Fax 314-231-6120

webmaster@ewgateway.org www.ewgateway.org